

WOMEN IN MULTILATERAL PEACE OPERATIONS IN 2020: WHAT'S THE STATE OF PLAY?

Twenty years after UN Security Council Resolution 1325 on Women, Peace and Security (WPS) was adopted, some progress has been made on its implementation, but much still needs to be done. One of the objectives of the WPS agenda is equal representation of women in peace and security, including in multilateral peace operations. The OSCE and the UN (civilian and uniformed personnel) have translated the agenda into gender parity strategies, and the EU, OSCE and UN have translated it into political commitments.

The objective of this overview is to support the efforts of multilateral organizations and their member states to increase the representation of women in their peace operations. The data and descriptions aim to support the dialogue and exchange of ideas on the future of the WPS agenda within the context of peace operations. In addition, the intention is to contribute to more transparency and more insight into trends and developments. The overview thus hopes to clarify issues such as whether the organizations deploying multilateral peace operations and their member states are meeting their own targets on women's participation in peace operations. Ultimately, this may contribute to identifying measures and conditions that facilitate gender parity.

On the 20th anniversary of UN Security Council Resolution 1325, this overview presents data on aggregate personnel trends, and annual snapshots of data on women's representation in leadership, operations and member state contributions. It looks at UN peace operations (UN peacekeeping operations and field-based UN special political missions), EU CSDP missions and operations, and OSCE field operations.



WOMEN'S REPRESENTATION IN MULTILATERAL PEACE OPERATIONS: UN MILITARY

The UN Uniformed Gender Parity Strategy from 2018 established goals specifically for the proportion of women in the military and police personnel of UN peace operations. The strategy's implementation has also been included as a priority of the Action for Peacekeeping initiative and is established as one of 42 specific commitments. With regard to military personnel, the goal is that by 2028, 25 per cent of military experts and staff officers and 15 per cent of troops are women. While the UN is well on track to reach its goal for military experts and staff officers, its goal for troops appears to remain out of reach.

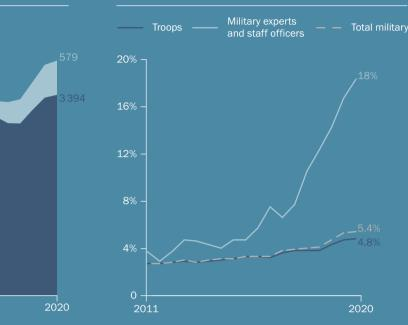
Women in leadership

On 1 October 2020, 10 per cent (1 out of 10) of force commanders were women. 10%

Number of women in the military personnel of UN peace operations, Dec. 2011–June 2020

Military experts and staff officers

Proportion of women in the military personnel of UN peace operations, Dec. 2011–June 2020



Women in UN military: Totals

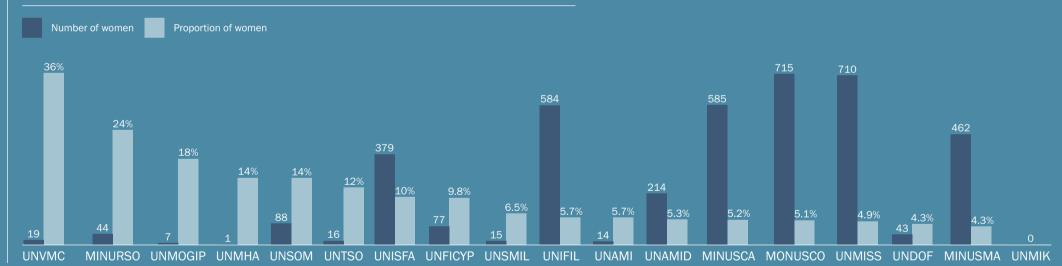
Over the past 10 years (2011–20) the number and proportion of women in the military personnel of UN peace operations have both been increasing. This increase is particularly notable for women military experts and staff officers. These increases continued at a similar pace over the past year. Over 18 per cent of military experts and staff officers were women in June 2020.

Women in UN military: Operations

While larger missions generally deploy higher numbers of women in the military personnel, smaller missions perform better on the proportion of women in the military personnel.

Troops

2400

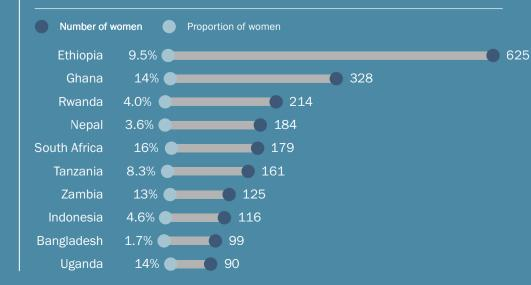


Number and proportion of women in the military personnel of UN peace operations, June 2020

Women in UN military: Contributors

Five of the top 10 contributors by number of women in the military personnel of UN peace operations also feature in the overall top 10 contributors by number of military personnel. The representation of women in the contributions of sub-Saharan African countries is notably higher than a number of the countries in the overall top 10. The top 10 by proportion of women in the military personnel is dominated by countries with smaller contributions. Countries deploying fewer than 100 military personnel per month have not been included.

Top 10 contributors of women in the military personnel to UN peace operations, by highest number of women



Top 10 contributors of women in the military personnel to UN peace operations, by highest proportion of women

Number of v	romen Proportion of women	
Sweden	33% 🌒 36	
Kenya	23% 🌒 34	
Gambia	17% 🌒 27	
South Africa	16% 🔵 179	
Peru	15% 🔲 37	
Serbia	15% 🛑 40	
Liberia	15% 🌒 18	
Greece	14% 🌒 20	
Uganda	14% 90	
Ghana	14%	

328

WOMEN'S REPRESENTATION IN MULTILATERAL PEACE OPERATIONS: UN POLICE PERSONNEL

The UN Uniformed Gender Parity Strategy goal for police personnel is that in 2028, 30 per cent of individual police officers and 20 per cent of formed police units are women. UN member states recommitted to this goal as part of the Action for Peacekeeping initiative. While the UN is well on track to reach its goal for individual police officers, its goal for formed police units remains far short of the target.

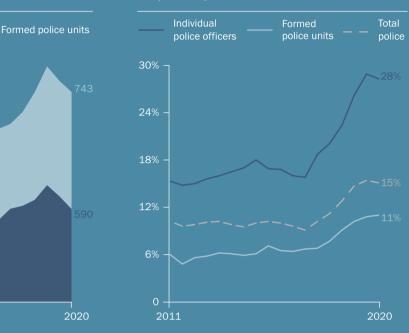
Women in leadership

On 1 October 2020, 43 per cent (3 out of 7) of all chief police officers—five police commissioners and two senior police advisers—were women. One of the women held the position of police commissioner. The two other women were senior police advisers and led smaller police units than those of the police commissioners.

Number of women in the police personnel of UN peace operations, Dec. 2011–June 2020

Proportion of women in the police personnel of UN peace operations, Dec. 2011–June 2020

43%



Women in UN police: Totals

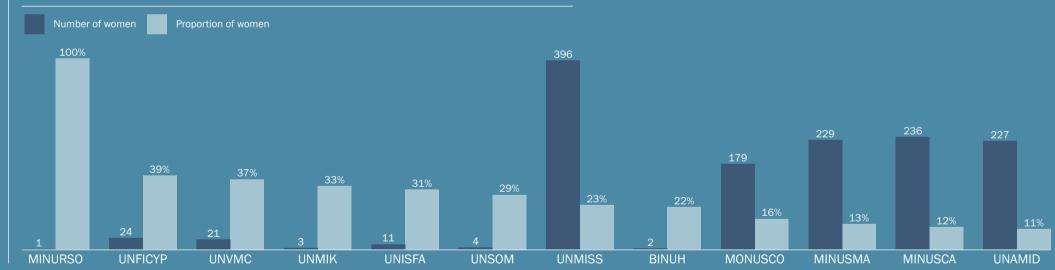
Over the past 10 years (2011–20) the total number of women in the police personnel of UN peace operations has remained relatively stable (with numbers of individual police officers decreasing and numbers in formed police units increasing). The proportion of women among police personnel has increased significantly since 2017, but stabilized in 2020, while the number of women in the police personnel has decreased since mid-2019.

Women in UN police: Operations

While larger missions generally deploy higher numbers of women in the police personnel, smaller missions perform better on the proportion of women in the police personnel.

2011

1200



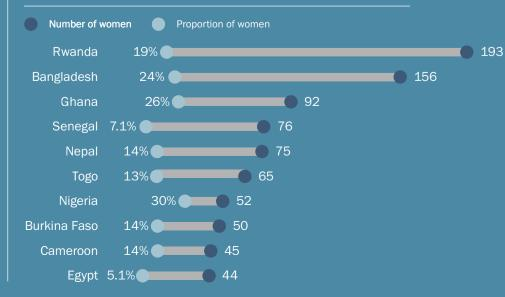
Number and proportion of women in the military personnel of UN peace operations, June 2020

Women in UN police: Contributors

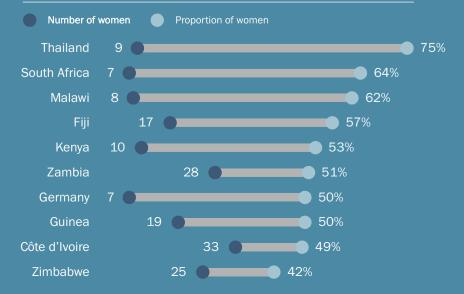
The top 10 contributors by number of women in the police personnel of UN peace operations are nearly identical to those listed in the overall top 10 contributors by number of police personnel. The top 10 in terms of the proportion of women in the police personnel is dominated by countries with smaller contributions. Countries deploying fewer than

10 police officers per month have not been included.

Top 10 contributors of women in the police personnel to UN peace operations, by highest number of women



Top 10 contributors of women in the police personnel to UN peace operations, by highest proportion of women

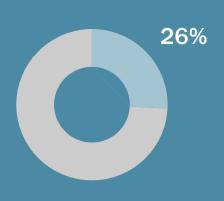


WOMEN'S REPRESENTATION IN MULTILATERAL PEACE OPERATIONS: UN CIVILIAN PERSONNEL

The UN System-wide Strategy on Gender Parity Strategy (2017) has established the system-wide goal of gender parity by 2028. This target includes civilian personnel of UN peace operations: UN peacekeeping operations and field-based UN special political missions. However, it recognizes that sustainability at that level is unlikely and therefore defines parity as within a 47–53 per cent margin. This ambition remains out of reach at the current pace of increase.

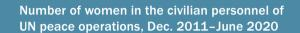
Women in leadership

On 1 October 2020, 26 per cent (5 out of 19) of heads of mission of UN peace operations were women.

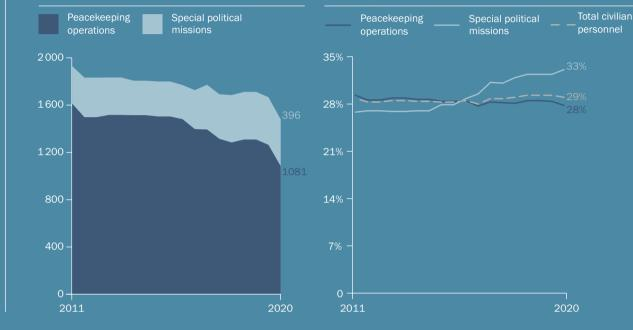


Women in UN civilian personnel: Totals

Over the past 10 years (2011–20) the number of women in the international civilian personnel of UN peace operations has been declining. This is primarily the result of declining numbers in UN peacekeeping operations. The number of women in the civilian personnel of UN special political missions increased from 2016 until 2018 but has remained stable since. The proportion of women in the civilian personnel of UN peace operations has remained stable, although there is a notable increase in the proportion of women deployed in UN special political missions. Over 33 per cent of civilian personnel of UN special political missions were women in June 2020. Local personnel are not included in this overview.




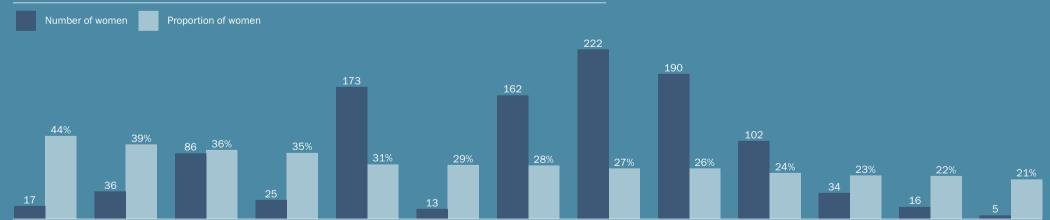
Proportion of women in the civilian personnel of UN peace operations, Dec. 2011–June 2020



Women in UN civilian personnel: Operations

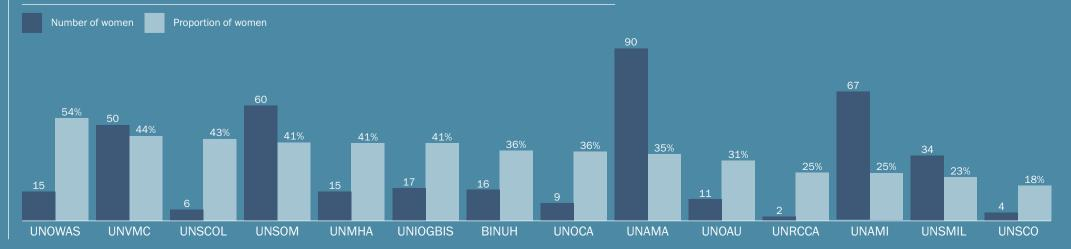
While larger UN peacekeeping operations generally deploy higher numbers of women in the civilian personnel, it is mainly missions deployed in Europe and the Middle East that perform better on the proportion of women in the civilian personnel. It is noteworthy that in June 2020 in UNOWAS the proportion of women in the civilian personnel was over 53 per cent. Local personnel are not included in this overview.







Number and proportion of women in the civilian personnel of UN special political missions, June 2020

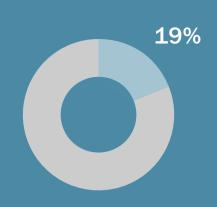


WOMEN'S REPRESENTATION IN MULTILATERAL PEACE OPERATIONS: OSCE FIELD OPERATIONS

The OSCE Secretariat's 2019–26 gender parity strategy has set the goal for its field operations of gender parity across all staff levels by 2026. Five of its 16 field operations have already reached this target; for most other missions, the goal is also within reach, given their limited size. However, larger missions such as the SMM are a long way from gender parity.

Women in leadership

On 1 October 2020, 19 per cent (3 out of 16) of heads of mission of OSCE field operations were women.



Number of women in the personnel of OSCE field operations, Dec. 2011–June 2020

Other field

SMM

Proportion of women in the personnel of OSCE field operations, Dec. 2011–June 2020



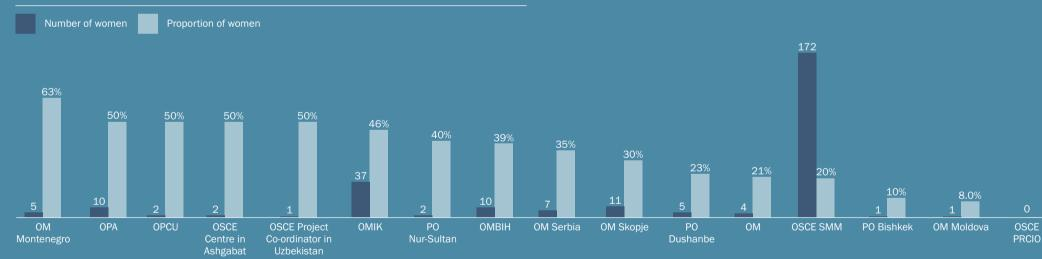
Women in OSCE field operations: Totals

Although from 2014 onwards the number of women in the OSCE field operations increased due to the deployment of the SMM, it peaked in 2018–19, including for seconded and contracted personnel. At the same time the proportion of women among the total OSCE field operations personnel decreased significantly with the deployment of this mission. While the proportion of women in the total OSCE field personnel started to show some minor improvement again in 2017, this improvement appeared to be slipping slightly in 2020. In June 2020, twenty-four per cent of the total OSCE field operation personnel were women.

Women in OSCE field operations: Operations

The proportion of women in the personnel of missions is over 20 per cent, except for in two OSCE field operations. Given the relatively small size of such OSCE missions, small numbers of women can have a large impact on the gender balance.

2011

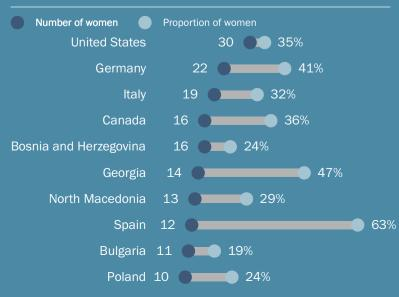


Number and proportion of women in the personnel of OSCE field operations, June 2020

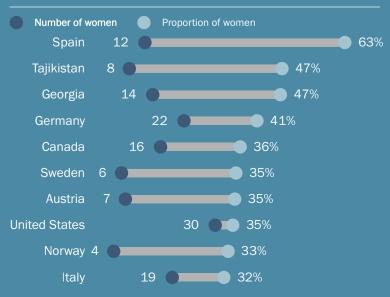
Women in OSCE field operations: Contributors

Six of the top 10 personnel contributing countries in terms of numbers of women in the OSCE field operation personnel are also listed in the top 10 in terms of the highest proportion of women in their national contribution

Top 10 contributors of women in the personnel to OSCE field operations, by highest number of women



Top 10 contributors of women in the personnel to OSCE field operations, by highest proportion of women



WOMEN'S REPRESENTATION IN MULTILATERAL PEACE OPERATIONS: EU CSDP MISSIONS AND OPERATIONS

The EU does not have a gender parity strategy for its CSDP missions and operations. However, in November 2018 it established a Civilian CSDP Compact to strengthen its civilian missions. One of the political commitments is to actively promote a better representation of women in the civilian CSDP missions. No specific target has been set.

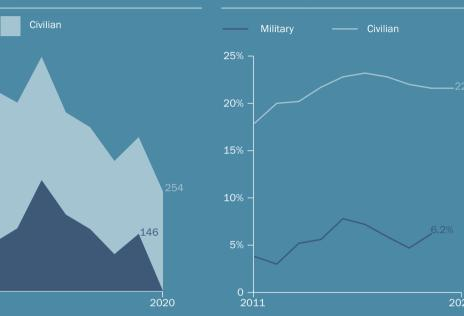
Women in leadership

On 1 October 2020, 0 per cent (0 out of 17) of heads of mission (11 civilian, 6 military) were women.



Number of women in the personnel of EU CSDP missions and operations, June 2011–June 2020

Proportion of women in the personnel of EU CSDP missions and operations, June 2011–June 2020



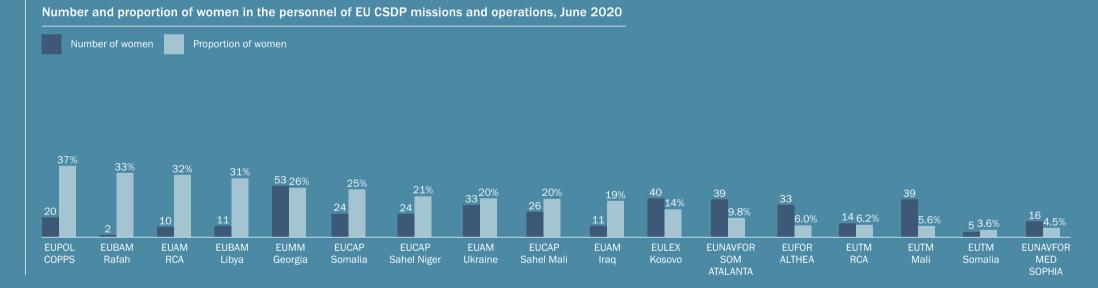
Women in EU CSDP missions and operations: Totals

Over 6 per cent of the military personnel of EU CSDP operations were women in December 2019. The number of women in the international civilian personnel of EU CSDP missions has declined over the past 10 years (2011–20) but picked up again from 2019. Up until 2015 the proportion of women in the civilian personnel of EU CSDP missions increased, but it has plateaued since then. Twenty-two per cent of the international civilian personnel of EU CSDP missions were women in June 2020.

Women in EU CSDP missions and operations: Operations

The proportion of women in the civilian personnel of EU CSDP missions is markedly higher than in the military personnel of EU CSDP operations. The variation between different EU CSDP missions in the proportion of women in the civilian personnel is much higher than that of the military personnel of different EU CSDP operations.

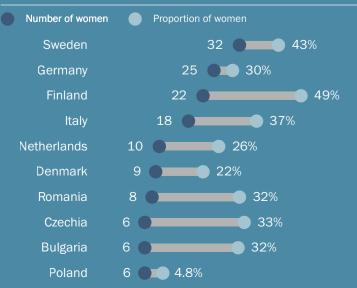
Military



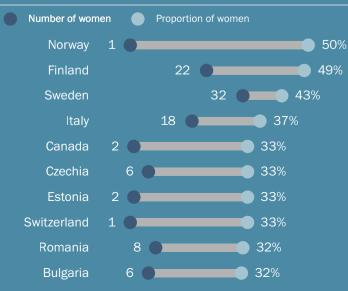
Women in EU CSDP missions: Contributors

Six of the top 10 personnel contributing countries in terms of numbers of women in the seconded civilian personnel of CSDP missions are also listed in the top 10 in terms of offering the highest proportion of women

Top 10 contributors of women in the seconded civilian personnel to EU CSDP missions, by highest number of women



Top 10 contributors of women in the seconded civilian personnel to EU CSDP missions, by highest proportion of women



CONCLUDING REMARKS

The overall increase of the representation of women in multilateral peace operations, as called for in UN Security Council Resolution 1325 on WPS, has been slow. Looking in more detail, gender parity has only been reached in two UN peace operations, five OSCE field operations and 10 personnel contributions by UN member states—eight police personnel contributions to UN peacekeeping operations, one civilian personnel contribution to OSCE field operations and one civilian personnel contribution to EU CDSP missions. In particular larger missions and contributions and uniformed personnel continue to lag behind.

This slow pace is largely explained by structural factors. Multilateral peace operations depend on the contributions by the member states of the organizations deploying them. This is the case in particular for uniformed personnel, as international organizations do not have their own personnel to deploy, but also applies to civilian personnel who are often seconded.

Gender parity is within closer reach of some countries and organizations than of others. Security sectors (especially the military) are still largely male dominated. The number of women in national armed forces and police forces is often limited. Typically, sub-Saharan African countries are much better able to generate larger numbers of women in their uniformed personnel than countries in other regions. In addition, there are educational and cultural barriers for women, and also for civilian personnel.

Multilateral organizations—such as the EU, OSCE and UN—therefore have to draw from a limited pool of women. Consequently, they struggle to increase women's representation. Gender parity is within closer reach for personnel categories that are deployed in smaller numbers, such as experts and individual officers and civilian personnel, and for smaller operations. As every organization deploying multilateral peace operations has diverse ways of recruiting personnel and the character of their missions is frequently different, the data presented in this overview cannot easily be compared across organizations.

Nevertheless, numbers are not everything. The kind of position in question is equally, if not more, relevant. However, the number of women in leadership positions needs to increase drastically to bring about parity. Increasing these numbers is one of the easier tasks to achieve. Therefore, this could be seen as an opportunity in the year Resolution 1325 turns 20.



ABBREVIATIONS

BINUH United Nations Integrated Office in Haiti EU **European Union EU CSDP European Union Common Security and Defence Policy EUAM** Iraq **European Union Advisory Mission in Irag EUAM RCA European Union Advisory Mission in the Central African Republic EUAM Ukraine European Union Advisory Mission Ukraine EUBAM** Libya **European Union Border Assistance Mission in Libya EUBAM Rafah European Union Border Assistance Mission to Rafah EUCAP Sahel Mali European Union Capacity Building Mission in Mali European Union Capacity Building Mission in Niger EUCAP Sahel Niger EUCAP Somalia European Union Capacity Building Mission in Somalia EUFOR ALTHEA European Union Force in Bosnia and Herzegovina EULEX Kosovo** European Union Rule of Law Mission in Kosovo **EUMM Georgia European Union Monitoring Mission in Georgia EUNAVFOR MED SOPHIA European Union Naval Force Mediterranean EUNAVFOR SOM ATALANTA European Union Naval Force Somalia EUPOL COPPS European Union Police Mission for the Palestinian Territories EUTM Mali European Union Training Mission in Mali EUTM RCA European Union Training Mission in the Central African Republic EUTM Somalia European Union Training Mission in Somalia MINURSO** United Nations Mission for the Referendum in Western Sahara United Nations Multidimensional Integrated Stabilization Mission in the Central African Republic **MINUSCA MINUSMA** United Nations Multidimensional Integrated Stabilization Mission in Mali MONUSCO United Nations Organization Stabilization Mission in the Democratic Republic of the Congo OM **The Observer Mission OM Moldova OSCE Mission to Moldova OM Montenegro OSCE** Mission to Montenegro **OM Serbia OSCE Mission to Serbia OM Skopje OSCE** Mission to Skopje **OSCE Mission to Bosnia and Herzegovina OMBIH OMIK OSCE Mission in Kosovo OPA OSCE** Parliamentary Assembly OPCU **OSCE Project Co-ordinator in Ukraine** OSCE **Organization for Security and Co-operation in Europe OSCE PRCIO OSCE** Personal Representative of the Chairperson-in-Office **OSCE SMM OSCE Special Monitoring Mission to Ukraine PO Bishkek OSCE Programme Office in Bishkek PO Dushanbe OSCE** Programme Office in Dushanbe **PO Nur-Sultan OSCE Programme Office in Nur-Sultan** SMM **Special Monitoring Mission to Ukraine** UN **United Nations** UNAMA **United Nations Assistance Mission in Afghanistan** UNAMI **United Nations Assistance Mission for Iraq** UNAMID **United Nations-African Union Mission in Darfur** UNDOF **United Nations Disengagement Observer Force UNFICYP United Nations Peacekeeping Force in Cyprus** UNIFIL **United Nations Interim Force in Lebanon UNIOGBIS** United Nations Integrated Peacebuilding Office in Guinea-Bissau **UNISFA United Nations Interim Security Force for Abyei** United Nations Mission to support the Hudavdah Agreement **UNMHA UNMIK United Nations Interim Administration Mission in Kosovo**

UNMISS	United Nations Mission in South Sudan
UNMOGIP	United Nations Military Observer Group in India and Pakistan
UNOAU	United Nations Office to the African Union
UNOCA	United Nations Regional Office for Central Africa
UNOWAS	United Nations Office for West Africa and the Sahel
UNRCCA	United Nations Regional Centre for Preventive Diplomacy for Central Asia
UNSCO	The Office of the United Nations Special Coordinator for the Middle East Peace Process
UNSCOL	Office of the United Nations Special Coordinator for Lebanon
UNSMIL	United Nations Support Mission in Libya
UNSOM	United Nations Assistance Mission in Somalia
UNTSO	United Nations Truce Supervision Organization
UNVMC	United Nations Verification Mission in Colombia
WPS	Women, Peace and Security

The SIPRI Multilateral Peace Operations Database is the only source on multilateral peace operations in the world that includes gender disaggregated data on UN and non-UN peace operations. It allows users to track progress on efforts to increase women's representation and achieve gender parity in these operations.

www.sipri.org © SIPRI 2020

