

FINAL REPORT

Data and information collection for EU dual-use export control policy review

Annexes



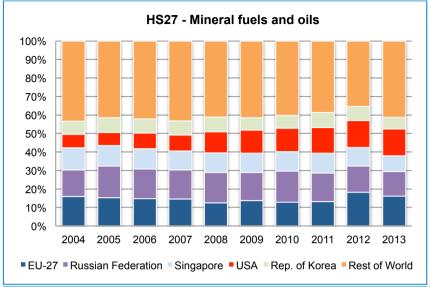


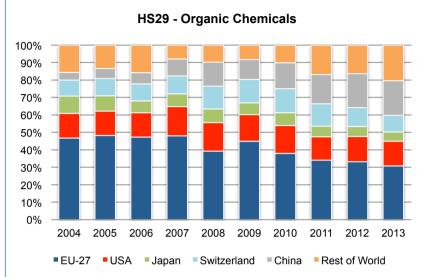


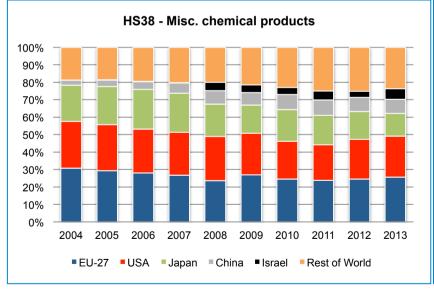
ANNEX 1: ADDITIONAL FIGURES AND TABLES FOR CHAPTER 4

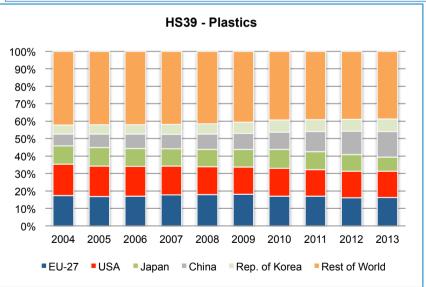
Figure 4.8	World export market shares in selected top-10 sectors iii
Figure 4.9	RCA in top-10 selected sectorsvi
Table 4.2.	Value of extra and intra EU exports (from EU-28) in dual-use related items per HS2 category, 2014ix
Table 4.5a	. Dutch Customs data: share of exports requiring a licencexi
Table 4.25	b Matching NACE Rev. 2 – HS (expanded table)xiii
Table 4.26	Data synthesis tablexv

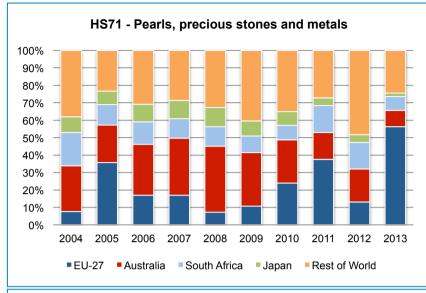
Figure 4.8 World export market shares in selected top-10 sectors

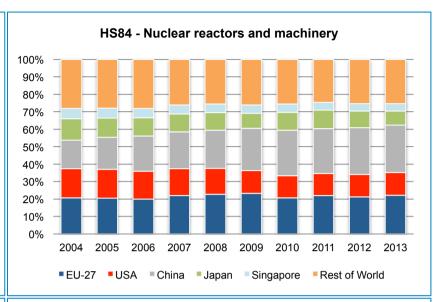


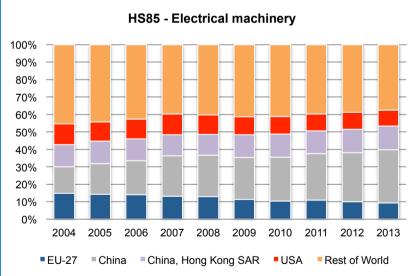


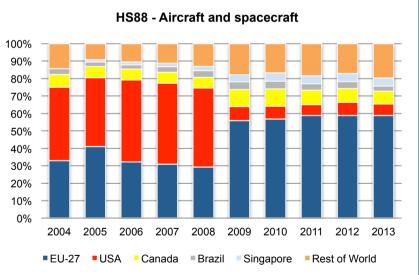


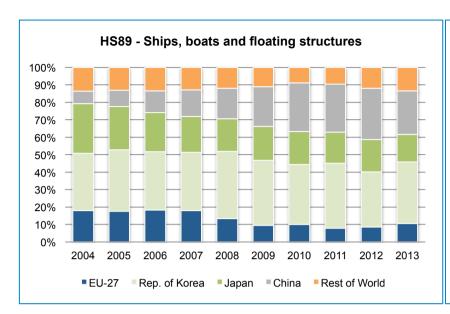












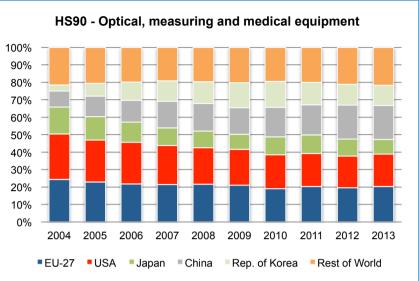
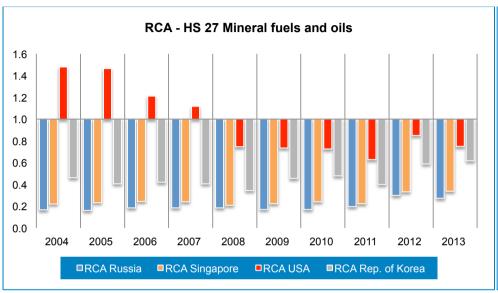
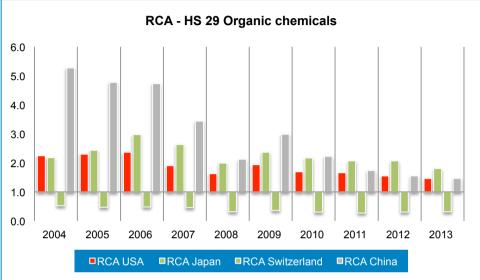
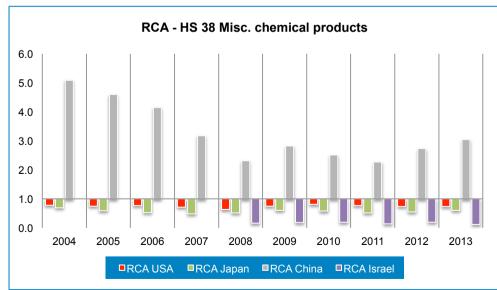
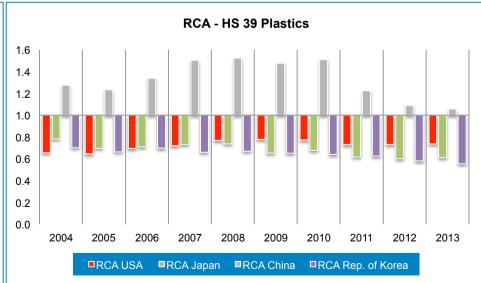


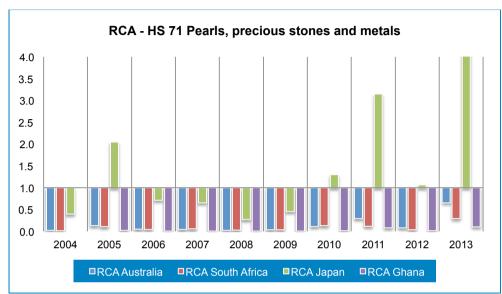
Figure 4.9 RCA in top-10 selected sectors

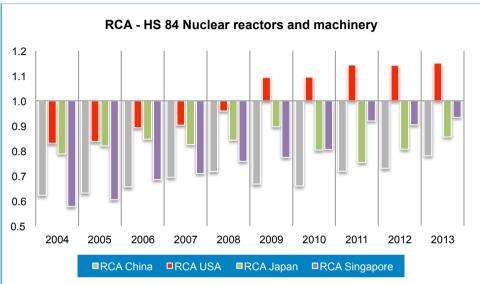


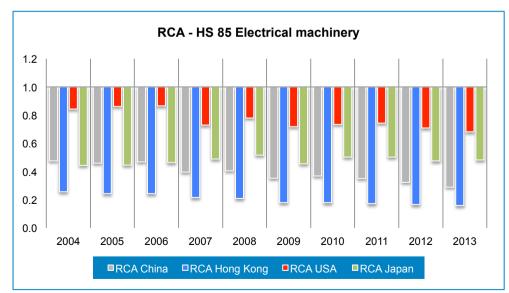


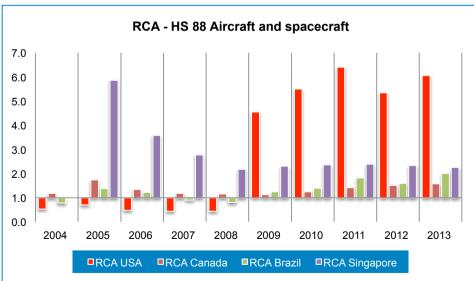


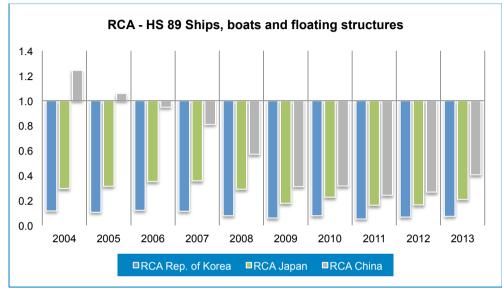












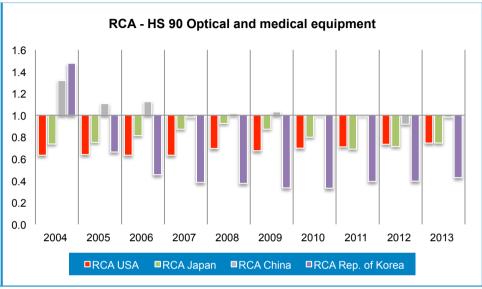


Table 4.2. Value of extra and intra EU exports (from EU-28) in dual-use related items per HS2 category, 2014

HS-	2 description			JanDec. 2014	JanDec. 2014	JanDec. 2	014
171	or to PUID will to	Nr.	CANC	Postore PH	Internal PH	m-1-1	
	es in EUR million	DU 903	€ AVG	Extra-EU	Intra-EU	Total	21 (0/
84	Nuclear reactors, boilers, machinery and mechanical appliances; parts thereof Electrical machinery and equipment and parts thereof; sound recorders and reproducers, television image	903	364	150,412	178,671	329,083	31.6%
85	and sound recorders and reproducers, and parts and accessories of such articles	2,661	91	88,124	153,653	241,777	18.5%
88	Aircraft, spacecraft, and parts thereof	101	1,037	56,384	48,346	104,729	11.8%
00	Optical, photographic, cinematographic, measuring, checking, precision, medical or surgical instruments and	101	1,037	30,304	40,340	104,729	11.0%
90	apparatus; parts and accessories thereof	334	194	36,588	28,229	64,817	7.7%
27	Mineral fuels, mineral oils and products of their distillation; bituminous substances; mineral waxes	34	2,344	29,549	50,143	79,693	6.2%
27	Natural or cultured pearls, precious or semi-precious stones, precious metals, metals clad with precious	34	2,577	27,347	30,143	7 7,0 73	0.2 /0
71	metal, and articles thereof; imitation jewellery; coin	24	1,165	24,518	3,448	27,966	5.1%
39	Plastics and articles thereof	104	513	15,820	37,569	53,390	3.3%
29	Organic chemicals	98	166	8,442	7,800	16,242	1.8%
38	Miscellaneous chemical products	288	69	8,352	11,433	19,785	1.8%
89	Ships, boats and floating structures	40	255	8,157	2,047	10,204	1.7%
73	Articles of iron or steel	111	228	8,093	17,223	25,316	1.7%
72	Iron and steel	185	146	6,925	20,144	27,069	1.5%
87	Vehicles other than railway or tramway rolling-stock, and parts and accessories thereof	7	1,968	6,066	7,710	13,776	1.3%
40	Rubber and articles thereof	23	449	3,579	6.752	10,331	0.8%
76	Aluminium and articles thereof	33	483	3,456	12,477	15,933	0.8%
70	Printed books, newspapers, pictures and other products of the printing industry; manuscripts, typescripts	33	403	3,450	12,4//	15,955	0.7%
49	and plans	372	21	2,935	4,969	7,904	0.6%
47	Inorganic chemicals; organic or inorganic compounds of precious metals, of rare-earth metals, of radioactive	372	21	2,733	4,707	7,504	0.070
28	elements or of isotopes	189	34	2,503	3,998	6,501	0.5%
30	Pharmaceutical products	6	394	1,554	812	2,366	0.3%
	Tanning or dyeing extracts; tannins and their derivatives; dyes, pigments and other colouring matter; paints			2,001	012	2,000	0.070
32	and varnishes; putty and other mastics; inks	4	911	1,463	2,181	3,644	0.3%
70	Glass and glassware	63	85	1,373	3,985	5,358	0.3%
75	Nickel and articles thereof	50	60	1,356	1,660	3,016	0.3%
69	Ceramic products	74	36	1,103	1,561	2,664	0.2%
68	Articles of stone, plaster, cement, asbestos, mica or similar materials	18	183	1,099	2,187	3,286	0.2%
62	Articles of apparel and clothing accessories, not knitted or crocheted	12	286	1,086	2,342	3,428	0.2%
	Soap, organic surface-active agents, washing preparations, lubricating preparations, artificial waxes,			2,000	2,0 12	0,120	0.270
	prepared waxes, polishing or scouring preparations, candles and similar articles, modelling pastes, "dental						
34	waxes" and dental preparations with a basis o	4	667	1,058	1,609	2,667	0.2%
81	Other base metals; cermet; articles thereof	148	18	954	1,691	2,645	0.2%
	Railway or tramway locomotives, rolling-stock and parts thereof; railway or tramway track fixtures and						
86	fittings and parts thereof; mechanical (including electro-mechanical) traffic signalling equipment of all kinds	8	175	797	605	1,402	0.2%
94	Furniture; bedding, mattresses, mattress supports, cushions and similar stuffed furnishings; lamps and	1	1,970	700	1,270	1,970	0.1%

	lighting fittings, not elsewhere specified or included; illuminated signs, illuminated name-plates and the like; prefabricated buildings							
82	Tools, implements, cutlery, spoons and forks, of base metal; parts thereof of base metal	9	206	512	1,343		1,855	0.1%
74	Copper and articles thereof	3	426	431	848		1,279	0.1%
93	Arms and ammunition; parts and accessories thereof	15	44	390	267		658	0.1%
63	Other made up textile articles; sets; worn clothing and worn textile articles; rags	2	733	375	1,091		1,466	0.1%
54	Man-made filaments; strip and the like of man-made textile materials	7	187	357	953		1,310	0.1%
26	Ores, slag and ash	5	73	312	54		367	0.1%
59	Impregnated, coated, covered or laminated textile fabrics; textile articles of a kind suitable for industrial use	21	41	311	553		864	0.1%
96	Miscellaneous manufactured articles	2	819	309	1,329		1,638	0.1%
36	Explosives; pyrotechnic products; matches; pyrophoric alloys; certain combustible preparations	18	26	237	233		470	0.0%
55	Man-made staple fibres	13	64	187	641		828	0.0%
56	Wadding, felt and nonwovens; special yarns; twine, cordage, ropes and cables and articles thereof	9	36	154	166		320	0.0%
37	Photographic or cinematographic goods	192	1	96	145		241	0.0%
79	Zinc and articles thereof	1	620	96	524		620	0.0%
80	Tin and articles thereof	2	163		66	260	327	0.0%
64	Footwear, gaiters and the like; parts of such articles	2	122	43	201		244	0.0%
78	Lead and articles thereof	1	103	25	79		103	0.0%
	Total	6,197	177.43	476,347	623,202		1,099,549	100%

Table 4.5a. Dutch Customs data: share of exports requiring a licence

HS-2	Description	Export value	Transactions	% X002	(Total)	% X (EU0	(002 GEA)		2 (Non- GEA)
		(€m)		No.	Value	No.	Value	No.	Value
26	Ores, slag and ash.	0.04	7	0.0%	0.0%	0.0%	0.0%	0.0%	0.0%
27	Mineral fuels, mineral oils,	12,365.80	8,081	0.0%	0.0%	0.0%	0.0%	0.0%	0.0%
28	Inorganic chemicals	548.57	9,956	0.8%	77.0%	0.0%	0.0%	0.8%	77.0%
29	Organic chemicals.	330.59	5,792	1.1%	1.0%	0.0%	0.0%	1.1%	1.0%
30	Pharmaceutical products.	48.49	860	0.2%	0.0%	0.0%	0.0%	0.2%	0.0%
32	Tanning or dyeing extract,	148.35	7,047	0.0%	0.0%	0.0%	0.0%	0.0%	0.0%
34	Soap, organic surface-active agents,	74.40	10,310	0.0%	0.0%	0.0%	0.0%	0.0%	0.0%
36	Explosives; pyrotechnic products; matches	34.67	498	0.0%	0.0%	0.0%	0.0%	0.0%	0.0%
37	Photographic or cinematographic goods.	1.30	290	0.0%	0.0%	0.0%	0.0%	0.0%	0.0%
38	Miscellaneous chemical products.	879.63	43,462	0.0%	0.0%	0.0%	0.0%	0.0%	0.0%
39	Plastics and articles thereof.	3,311.17	155,225	0.0%	0.0%	0.0%	0.0%	0.0%	0.0%
40	Rubber and articles thereof.	139.66	84,665	0.0%	0.4%	0.0%	0.0%	0.0%	0.4%
49	Printed books, newspapers,	75.57	24,175	1.5%	1.2%	0.1%	0.1%	1.4%	1.1%
54	Man-made filaments.	151.18	3,650	0.0%	0.0%	0.0%	0.0%	0.0%	0.0%
55	Man-made staple fibres.	36.64	762	0.0%	0.0%	0.0%	0.0%	0.0%	0.0%
56	Wadding, felt and nonwovens; special yarn, shortened.	231.62	804	0.0%	0.0%	0.0%	0.0%	0.0%	0.0%
59	Impregnated, coated, covered or laminated textile fabrics	13.07	1,166	0.0%	0.0%	0.0%	0.0%	0.0%	0.0%
62	Articles of apparel and clothing accessories	35.50	4,085	0.0%	0.0%	0.0%	0.0%	0.0%	0.0%
63	Other made up textile articles; sets,	14.19	5,517	0.0%	0.0%	0.0%	0.0%	0.0%	0.0%
64	Footwear, gaiters and the like; parts of such articles,	1.03	198	0.0%	0.0%	0.0%	0.0%	0.0%	0.0%
68	Articles of stone, plaster, cement, asbestos, mica or similar	54.96	5,936	1.5%	4.0%	0.0%	0.0%	1.5%	4.0%
69	Ceramic products.	27.10	5,196	0.3%	0.3%	0.0%	0.0%	0.3%	0.3%
70	Glass and glassware.	66.29	5,534	0.1%	0.0%	0.0%	0.0%	0.1%	0.0%
71	Natural or cultured pearls, precious or semi-precious stones	7.34	408	0.0%	0.0%	0.0%	0.0%	0.0%	0.0%
72	Iron and steel.	198.37	8,210	0.0%	0.0%	0.0%	0.0%	0.0%	0.0%
73	Articles of iron or steel.	331.71	50,235	0.1%	0.2%	0.0%	0.0%	0.1%	0.2%
74	Copper and articles thereof	20.11	3,287	0.1%	0.0%	0.0%	0.0%	0.1%	0.0%
75	Nickel and articles thereof.	55.44	2,915	0.1%	0.0%	0.0%	0.0%	0.1%	0.0%
76	Aluminium and articles thereof	5,669.84	16,801	0.7%	0.0%	0.0%	0.0%	0.7%	0.0%

78	Lead and articles thereof	0.53	153	0.0%	0.0%	0.0%	0.0%	0.0%	0.0%
79	Zinc and articles thereof.	1.78	1,225	0.0%	0.0%	0.0%	0.0%	0.0%	0.0%
80	Tin and articles thereof.	9.61	822	0.0%	0.0%	0.0%	0.0%	0.0%	0.0%
81	Other base metals; cermets;	16.60	1,422	0.8%	0.6%	0.1%	0.0%	0.7%	0.6%
82	Tools, implements, cutlery, spoons and forks	8.17	565	0.0%	0.0%	0.0%	0.0%	0.0%	0.0%
84	Nuclear reactors, boilers, machinery, shortened.	38,941.87	1,262,481	2.0%	12.6%	0.1%	0.1%	2.0%	12.5%
85	Electrical machinery and equipment and parts thereof	10,821.77	1,131,081	10.0%	15.5%	0.5%	0.8%	9.4%	14.7%
86	Railway or tramway locomotives,	78.17	1,853	0.1%	0.3%	0.0%	0.0%	0.1%	0.3%
87	Vehicles other than railway or tramway,	9,498.97	18,285	0.0%	0.0%	0.0%	0.0%	0.0%	0.0%
88	Aircraft, spacecraft, and parts thereof.	1,854.66	41,784	1.9%	0.5%	0.0%	0.0%	1.9%	0.5%
89	Ships, boats and floating structures.	586.97	102	0.0%	0.0%	0.0%	0.0%	0.0%	0.0%
90	Optical, photographic, cinematographic instruments	4,267.91	277,911	0.7%	1.7%	0.0%	0.0%	0.7%	1.7%
93	Arms and ammunition; parts and accessories thereof.	8.05	80	1.3%	0.5%	0.0%	0.0%	1.3%	0.5%
94	Furniture; bedding, mattresses, prefabricated buildings	35.48	6,410	0.0%	0.0%	0.0%	0.0%	0.0%	0.0%
96	Miscellaneous manufactured articles.	82.51	35,468	0.0%	0.0%	0.0%	0.0%	0.0%	0.0%
Total/	Avg	91,086	3,244,714	4.4%	7.8%	0.2%	0.1%	4.2%	7.7%

Table 4.25b. Matching NACE Rev. 2 - HS (expanded table)

NACE Code	Activity	Primary related HS 2-digit sector	Secondary related HS 2-digit sector
C2013	Manufacture of other inorganic basic chemicals	HS71: Pearls, precious stones and precious metals	
C2014	Manufacture of other organic basic chemicals	HS29: Organic chemicals	HS27: Mineral fuels and oils
C2016	Manufacture of plastics in primary forms	HS39: Plastics	
C2059	Manufacture of other chemical products n.e.c.	HS38: Misc. chemical products	
C2221	Manufacture of plastic plates, sheets, tubes and profiles	HS39: Plastics	
C2222	Manufacture of plastic packing goods	HS39: Plastics	
C2229	Manufacture of other plastic products	HS39: Plastics	
C2399	Manufacture of other non-metallic mineral products n.e.c.	HS38: Misc. chemical products	
C2441	Precious metals production	HS71: Pearls, precious stones and precious metals	
C2530	Manufacture of steam generators, except central heating hot water boilers	HS84: Nuclear reactors and machinery	
C2573	Manufacture of tools	HS84: Nuclear reactors and machinery	
C2599	Manufacture of other fabricated metal products n.e.c.	HS85: Electrical machinery	
C2611	Manufacture of electronic components	HS85: Electrical machinery	
C2612	Manufacture of loaded electronic boards	HS85: Electrical machinery	HS84: Nuclear reactors and machinery
C2620	Manufacture of computers and peripheral equipment	HS85: Electrical machinery	HS84: Nuclear reactors and machinery
C2630	Manufacture of communication equipment	HS85: Electrical machinery	
C2640	Manufacture of consumer electronics	HS85: Electrical machinery	
C2651	Manufacture of instruments and appliances for measuring, testing and navigation	HS90: Optical, measuring and medical equipment	HS85: Electrical machinery
C2660	Manufacture of irradiation, electromedical and electrotherapeutic equipment	HS90: Optical, measuring and medical equipment	
C2670	Manufacture of optical instruments and photographic equipment	HS90: Optical, measuring and medical equipment	HS85: Electrical machinery
C2680	Manufacture of magnetic and optical media	HS85: Electrical machinery	
C2711	Manufacture of electric motors, generators and transformers	HS85: Electrical machinery	
C2712	Manufacture of electricity distribution and control apparatus	HS85: Electrical machinery	
C2720	Manufacture of batteries and accumulators	HS85: Electrical machinery	
C2731	Manufacture of fibre optic cables	HS90: Optical, measuring and medical equipment	HS85: Electrical machinery
C2732	Manufacture of other electronic and electric wires and cables	HS85: Electrical machinery	

C2733	Manufacture of wiring devices	HS85: Electrical machinery	
C2751	Manufacture of electric domestic appliances	HS85: Electrical machinery	HS84: Nuclear reactors and machinery
C2790	Manufacture of other electrical equipment	HS85: Electrical machinery	
C2811	Manufacture of engines and turbines, except aircraft, vehicle and cycle engines	HS84: Nuclear reactors and machinery	
C2812	Manufacture of fluid power equipment	HS84: Nuclear reactors and machinery	
C2813	Manufacture of other pumps and compressors	HS84: Nuclear reactors and machinery	
C2814	Manufacture of other taps and valves	HS84: Nuclear reactors and machinery	
C2815	Manufacture of bearings, gears, gearing and driving elements	HS84: Nuclear reactors and machinery	
C2821	Manufacture of ovens, furnaces and furnace burners	HS85: Electrical machinery	HS84: Nuclear reactors and machinery
C2822	Manufacture of lifting and handling equipment	HS84: Nuclear reactors and machinery	
C2823	Manufacture of office machinery and equipment (except computers and peripheral equipment)	HS84: Nuclear reactors and machinery	
C2825	Manufacture of non-domestic cooling and ventilation equipment	HS84: Nuclear reactors and machinery	
C2829	Manufacture of other general-purpose machinery n.e.c.	HS84: Nuclear reactors and machinery	
C2830	Manufacture of agricultural and forestry machinery	HS84: Nuclear reactors and machinery	
C2841	Manufacture of metal forming machinery	HS84: Nuclear reactors and machinery	
C2849	Manufacture of other machine tools	HS85: Electrical machinery	HS84: Nuclear reactors and machinery
C2891	Manufacture of machinery for metallurgy	HS84: Nuclear reactors and machinery	
C2892	Manufacture of machinery for mining, quarrying and construction	HS84: Nuclear reactors and machinery	
C2894	Manufacture of machinery for textile, apparel and leather production	HS84: Nuclear reactors and machinery	
C2896	Manufacture of plastic and rubber machinery	HS84: Nuclear reactors and machinery	
C2899	Manufacture of other special-purpose machinery n.e.c.	HS84: Nuclear reactors and machinery	HS90: Optical, measuring and medical equipment
C3030	Manufacture of air and spacecraft and related machinery	HS88: Aircraft and spacecraft	HS84: Nuclear reactors and machinery
C3212	Manufacture of jewellery and related articles	HS71: Pearls, precious stones and precious metals	
C3250	Manufacture of medical and dental instruments and supplies	HS90: Optical, measuring and medical equipment	HS84: Nuclear reactors and machinery
C3299	Other manufacturing n.e.c.	HS90: Optical, measuring and medical equipment	

Table 4.26 Data synthesis table

	Total						orted by vi	
	2011	2012	2013	2014	2011	2012	2013	2014
EU Value of General Export Authorisations (€ m)	4,123	5,046	4,828					
EU Export licence applications (€ m)	34,211	38,675	62,283					
EU Export licence authorisations (€ m)	42,681	44,959	49,207					
Value of dual-use related exports from the EU (intra-EU) (€ m)	557,056	606,080	605,251	623,202				
Value of dual-use related exports from the EU (extra-EU) (€ m)	425,616	463,839	515,966	476,347				
Value of dual-use related exports from the EU (total) (€ m)	982,672	1,069,919	1,121,217	1,099,549				
Total EU production value (€ bn)			26.5 - 36.2*				631,152	
Number of EU employees in DU related sectors (m)					6.87	7.78		
Number of EU enterprises in DU related sectors					374,334	381,608		
EU export licence authorisations (excl. EUGEA) as % of total EU exports EU export licence authorisations (excl.E001) as % of total EU exports (Versino 2015) Danish export licence authorisations (incl. EUGEA, % of total exports)				1.1% 0.9% 0.1%				
Dutch share of DU exports [%X002] in total Dutch extra-EU exports (Estimated) EU share of dual-use exports in total EU (intra+extra) exports (Versino 2015)				2.3% 3.3%				
EU export licence authorisations (excl. EUGEA) as % of DU related exports Dutch share of DU exports (%X002) as % of DU related				4.5%				
exports Danish share of DU exports as % of DU related exports				7.8% 1.2%				
EU export licence authorisations (incl. EUGEA) as % of extra- EU DU related exports Danish export licence authorisations (incl. EUGEA, % of extra-				10.5%				
EU DU related exports)				1.2%				

^{*} Based on Stewart (2015) - EU Production of Dual-use Goods: A study for the JRC

ANNEX 2: FULL SURVEY RESULTS

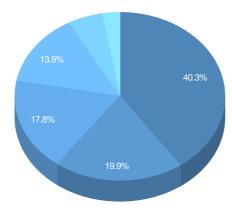
Annex 2a: Business survey
Annex 2b: Association survey
Annex 2c: Member State survey

Export controls - Companies

Status: Start date: End date: Live: Questions:	Closed 29-05-2015 19-07-2015 52 days 65	Partial completes: Screened out: Reached end: Total responded:	257 (47,7%) 0 (0%) 282 (52,3%) 539
<u>Panel</u>			
Panelist count:	132	Partial completes:	5 (45,5%)
Bounced:	5 (3,8%)	Reached end:	6 (54,5%)
Declined:	3 (2,3%)	Responses:	11 (8,3%)
Non-panel			
Responses:	528	Partial completes:	252 (47,7%)
Start page views:	1.897	Screened out:	0 (0%)
		Reached end:	276 (52,3%)

Company overview This section aims at clarifying the profile of EU dual-use companies and providing key data in view of the assessment of specific impacts (e.g. administrative burden, implications for SMEs).

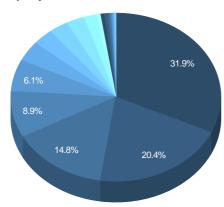
1. Please select the department you work in.

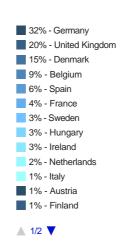




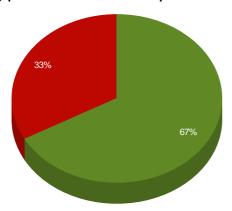
n=539

2. Where is your company located?





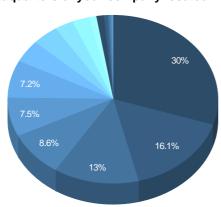
3. Is your company part of a multinational corporation?

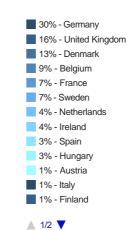




n=539

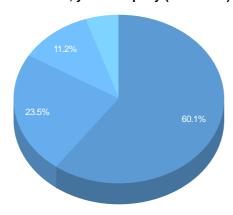
4. Where is the headquarters of your company located?

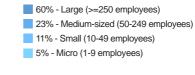




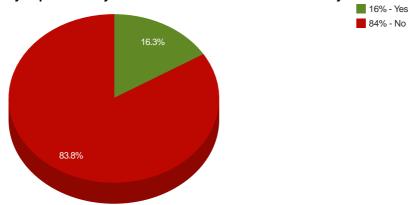
n=347

5. Following the EU definition, your company (all offices) can be classified as:



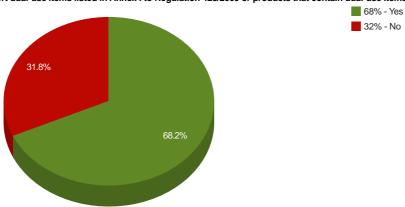


6. Does your company export military items listed in the EU Common Military list?



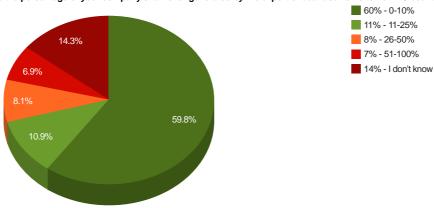
n=480

7. Does your company export dual-use items listed in Annex I to Regulation 428/2009 or products that contain dual-use items to non-EU countries?

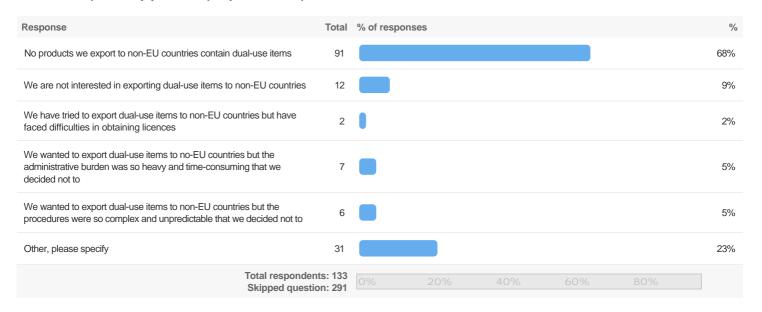


n=484

8. Could you please indicate the percentage of your company's turnover generated by the export of dual-use items to non-EU countries?



9. Please explain why your company doesn't export dual-use items



Categories of dual-use items and destinations This section aims at collecting information on the codification of the dual-use products exported by your company and on the most important destination countries for the export of dual-use items.

10. Please select the HS codes of dual-use products typically exported by your company.


Response	Total	1 % of responses	%
HS84: Nuclear reactors, boilers, machinery and mechanical appliances; parts thereof	al 104	37	" %
HS85: Electrical machinery and equipment and parts there recorders and reproducers, television image and sound rereproducers, and parts and accessories of such articles		46	ა %
HS88: Aircraft, spacecraft, and parts thereof	16	6	5%
HS90: Optical, photographic, cinematographic, measuring precision, medical or surgical instruments and apparatus; accessories thereof		23'	3%
HS27: Mineral fuels, mineral oils and products of their dist bituminous substances; mineral waxes	tillation; 7	3	3%
HS71: Natural or cultured pearls, precious or semi-preciou precious metals, metals cladwith precious metal, and article imitation jewellery; coin		11	1%
HS39: Plastics and articles thereof	27	10')%
HS29: Organic chemicals	17	6	6%
HS38: Miscellaneous chemical products	17	6	6%
HS89: Ships, boats and floating structures	6	2	2%
HS73: Articles of iron or steel	30	111	%
HS72: Iron and steel	11	4	1%
HS87: Vehicles other than railway or tramway rolling-stock, and accessories thereof	, and parts 11	4	1%
HS40: Rubber and articles thereof	13	5	5%
HS76: Aluminum and articles thereof	17	6	6%
HS49: Printed books, newspapers, pictures and other produprinting industry; manuscripts, typescripts and plans	ucts of the 6	2	2%
HS28: Inorganic chemicals; organic or inorganic compour precious metals, of rare-earth metals, of radioactive elementsotopes		4	1%
HS30: Pharmaceutical products	2	11	1%
HS32: Tanning or dyeing extracts; tannins and their derivati pigments and other colouring matter; paints and varnishes; other mastics; inks		2	2%
HS70: Glass and glassware	8	3	3%
Other, please specify	32	111	%
	al respondents: 279 ipped question: 140		

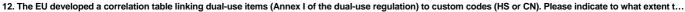
11. If possible, please provide the specific HS(4 or 6-digit)/CN (8 digit) or Dual-Use Classification Number (as per Annex I to Regulation 428/2009) of the 10 dual-use products most commonly exported by your company.

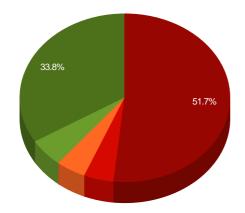
Response	Total	% of total respondents	%
Open answer	192		36%

00 10 1A004 1B118A 1C350 2B001a 2B116 2B350g 2B350i 39 3A001 3A225 3B001 5A002

 $5\text{A}002\text{a}1 \quad 5\text{D}002 \quad 5\text{D}002\text{c}1 \quad 5\text{E}002 \quad 80 \quad 8413 \quad 8421 \quad 8471 \quad 8473 \quad 84772000 \quad 8479 \quad 8481 \\ 85044090 \quad 851762 \quad 85176200 \quad 85234025 \quad 8541 \quad 8542 \quad 90 \quad 9026 \quad 91 \quad \text{Buoyancy} \quad \text{CN} \quad \text{code} \quad \text{codes} \\ \text{dual} \quad \text{ECCN} \quad \text{Foam} \quad HS \quad \text{made} \quad \text{pumps} \quad \text{related} \quad \text{software} \quad \text{Syntactic}$







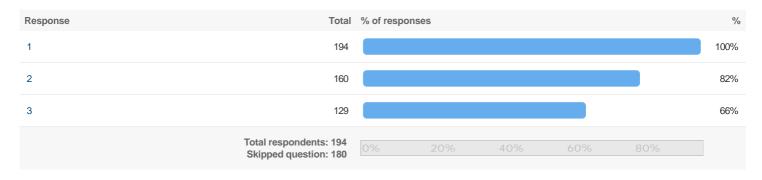
- 52% More than 75% of products under the HS codes relevant to our company are not dual-use items
- 5% Between 50-75% of products under the HS codes relevant to our company are not dual-use items
- 5% Although the HS codes relevant to our company also include a significant share of non-dual use products (25-50%), the majority of products under the relevant codes consist of dual-use items
- 5% The HS code relevant to our company covers to a large extent only dual use items, only a very small share of the products in this category are not dual use items (less than 25%)
- 34% I don't know

n=240

13. If you can provide more information on which specific HS codes are particularly strong or weak in representing dual-use products, please provide this information in the box below.

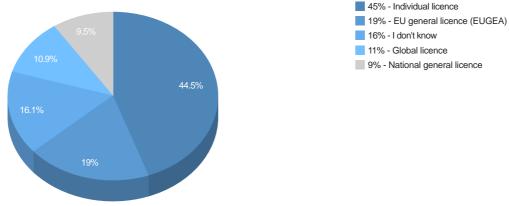
Response	Total	% of total respondents				%	
Open answer	38					7%	
00 90 classification code codes control controlled correlation dual ECCN goods Heat HS industrial list non products representing software $Strong$ table weak							
	Total respondents: 38 Skipped question: 336	0% 20%	40%	60%			

14. In terms of the value of exports, which were the most important destination countries (among non-EU countries) for the export of dual-use items (or products that contain dual-use items) during the last five years?

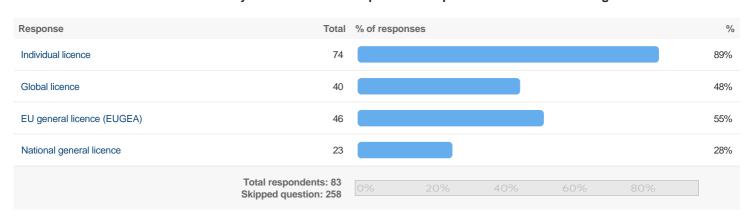


Licensing and compliance This section aims at clarifying the types of licences used for dual-use products by your company, the obtaining and managing of licences for dual-use items and the related compliance costs.

15. Which type of licence has your company used most often in order to export dual-use items in the last five years?



16. Please estimate the time necessary for control of the export control process under the following modalities.



17. Please rate the efficiency of the export control process under the following modalities.



18. Additional comments:



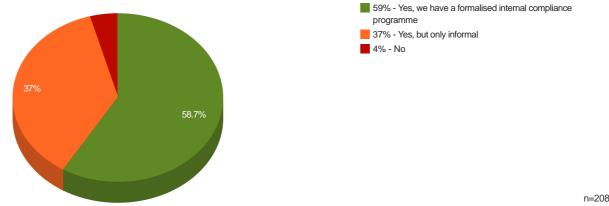
above application apply available consuming control countries day days dual Efficiency end estimate EU EU001 EUGEA export exporters exports few following general Global hours individual last

processing products question questions takes time two UGEA used week weeks working

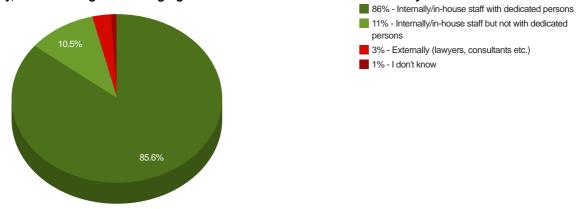
Total respondents: 51
Skipped question: 290

20%
40%
60%
80%

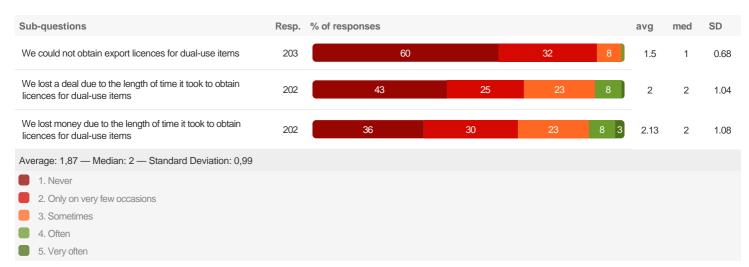
19. Does your company have an internal compliance programme in place for complying with the dual-use regulation 428/2009 (e.g. as part of your internal qualit...



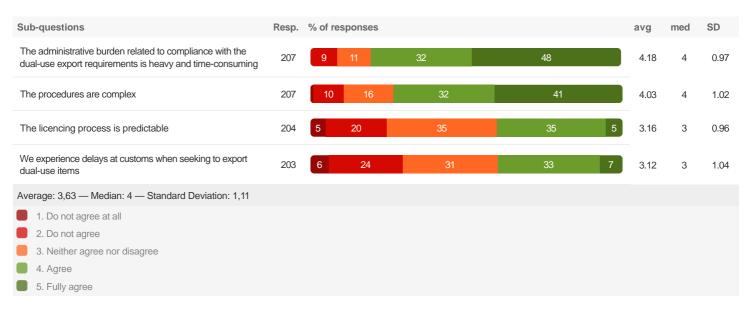
20. In your company, the obtaining and managing of licences for dual-use items is usually done:



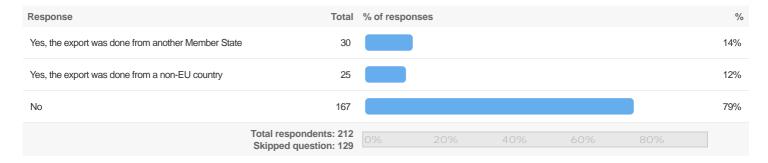
21. How often did your company experience the following situations when exporting dual-use items in the last 5 years?



22. Regarding the export of dual-use items, could you please indicate to what extent you agree with the following statements?



23. Has your company experienced a case or cases where you received a denial for a licence application, when another EU or non-EU exporter fulfilled the deal through an identical export?

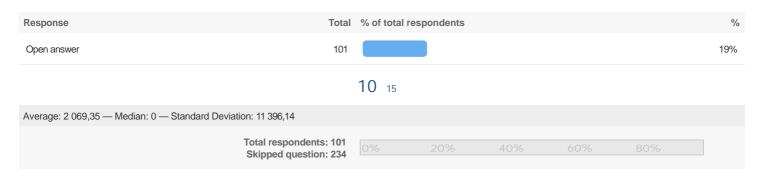


24. Additional information:

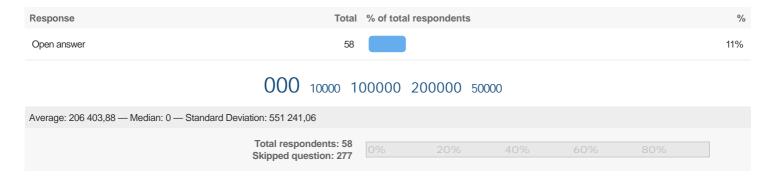


Compliance costs

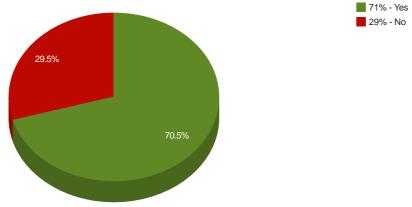
25. Could you estimate the average annual compliance costs for dual-use export controls incurred by your company in terms of number of staff (expressed in Full Time Equivalent FTE)?



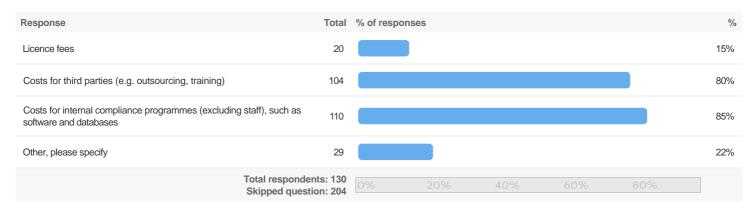
26. If possible, would you be willing to share the annual average costs (in €) for this staff input?



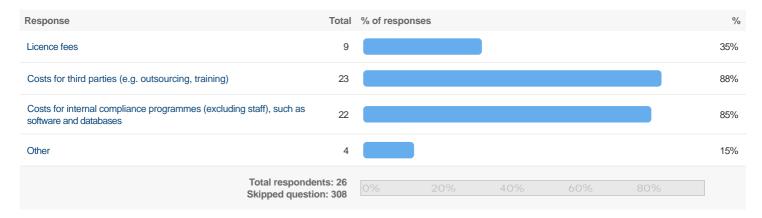
27. Do you face other costs related to compliance with dual-use export controls?



28. Which of the following costs do you face related to compliance with dual-use export controls?



29. If possible, would you be willing to share the annual average total costs (in €) in relation to the compliance with dual-use export controls?



30. Could you please indicate how the costs of complying with dual-use export controls are distributed among the following activities?

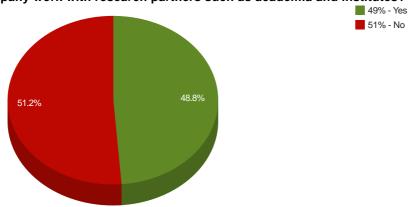
Response	Total	% of values	%
Administrative burden associated with classifying dual-use items and/or checking if a licence is required	3744		27%
Administrative burden associated with obtaining licences for dual-use items	3181		23%
Senior management activities to comply with dual-use export controls	967		7%
Training of staff dealing with compliance with dual-use trade controls	1531		11%
Screening of all aspects of dual-use exports (products; customer and end-user; destination; end-use)	2454		18%
Procedures for regular internal audits associated with compliance with dual-use trade controls	1013		7%
Responding and resolving to compliance problems and violations of dual-use trade controls	710		5%
Other	231		2%
Total value assigned: Skipped question		0% 20% 40% 60% 80%	

31. You indicated that (some of) the costs of complying with dual-use export controls can be classified as other, please specify these costs below.

Response	Total	% of total respondents				
Open answer	14					3%
	Total respondents: 14 Skipped question: 319	0% 20%	% 40%	60%		

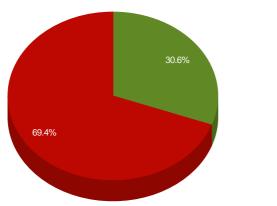
Other issues linked to dual-use export controls The section aims at collecting information on the potential impacts of the export controls on the co-operation with the research partners and the brokers/freight forwarder/transporting companies.

32. Does your company work with research partners such as academia and institutes?



n=201

33. Are export controls currently affecting this co-operation?



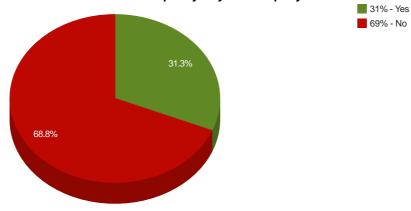
n=98

34. How are export controls currently affecting this co-operation?

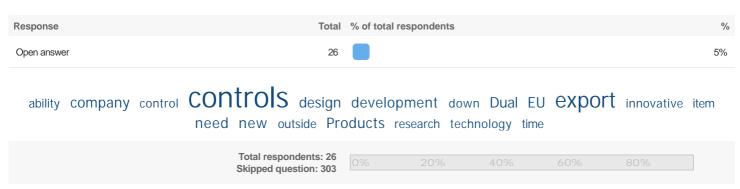


31% - Yes 69% - No

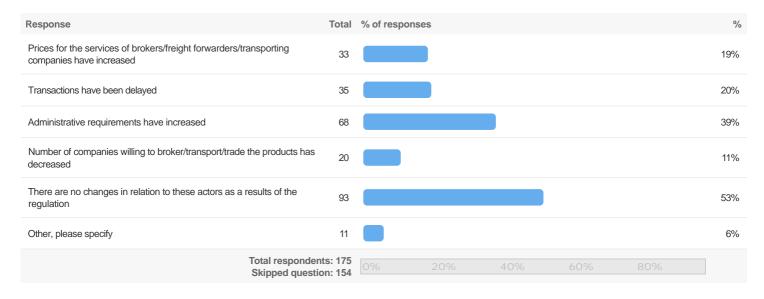
35. Do export controls affect the innovative capacity of your company?




36. How do export controls affect the innovative capacity of your company?

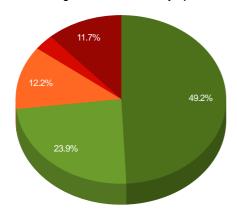


37. In 2009 brokers/freight forwarder/transporting companies also became subject to dual-use trade controls. Since then, please indicate if your company recognizes any of the following changes in the co-operation with these actors.



Assessing the impact of review options This section aims at identifying the potential impacts of the following review issues on your company. Review issue 'Develop EU export control network' The Communication 'The Review of export control policy: ensuring security and competitiveness in a changing world' identifies options to enhance information exchange and develop IT infrastructure.





49% - We can already apply for licences electronically and we significantly benefit from it

24% - We can already apply for licences electronically but we do not significantly benefit from it

12% - We can't apply for licences electronically but we could significantly benefit from it

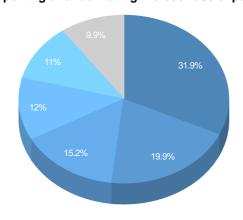
3% - We can't apply for licences electronically and we could not significantly benefit from it

12% - I don't know

n=197

Review issue 'Private Sector Partnership' The Communication 'The Review of export control policy: ensuring security and competitiveness in a changing world' identifies options to forge a partnership with the private sector, and suggests in particular facilitating controls by setting clear industry compliance standards and enhancing transparency and outreach to companies.

39. In view of supporting and facilitating the dual-use export procedures, your company would:



32% - Benefit the most from soft law measures such as guidelines including a list of compliance standards

20% - Be negatively affected by these measures

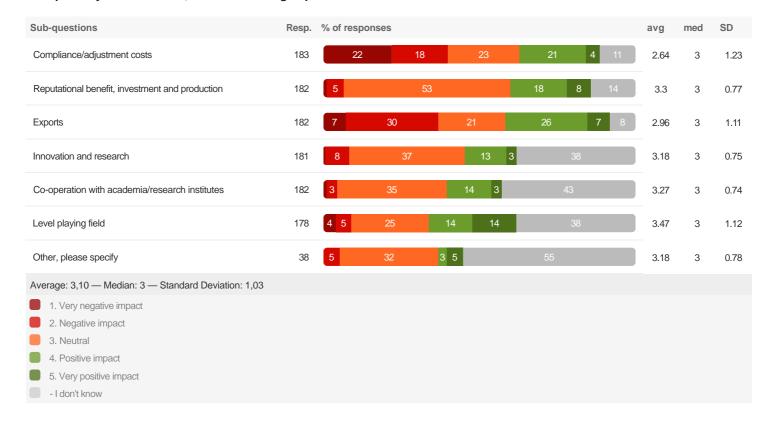
15% - Not benefit from either option

12% - No major difference between the two options above

11% - I don't know

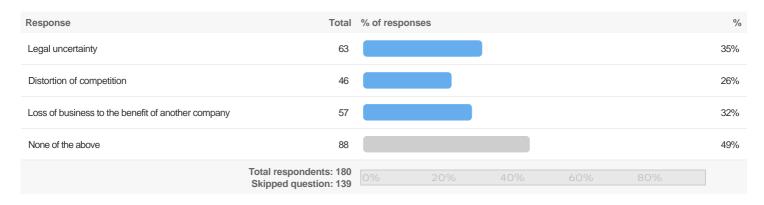
10% - Benefit the most from legally binding requirements to set up and implement an internal compliance programme

40. Could you please rate the impact of consistent EU-wide legal requirements for industry compliance, combined with transparency and outreach, on the following aspects?



Review issue 'Catch-all controls'Currently, there is some degree of divergence in the way EU Member States apply the catch-all clause in the EU dual-use Regulation (Art. 4), which makes dual-use items that are not included in the control list (Annex I) subject to control if they are or may be used in connection with a WMD (nuclear, biological, chemical weapon) end-use, a military end-use in an embargoed destination, or for use as parts or components of previous illegally exported military items.

41. Could you please indicate whether, in your experience, the differences in application/interpretation of catch-all controls across the EU have any of the following effects?



42. Additional comments:

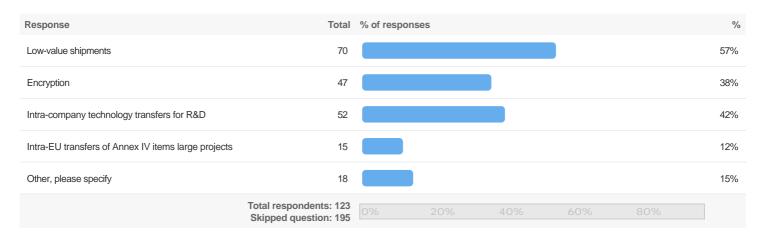
Response	Total	% of total respondents					%
Open answer	17						3%
	Total respondents: 17 Skipped question: 302	0%	20%	40%	60%		

43. Could you please rate the impact of the differences in the application/interpretation of catch-all controls in EU member states on the following aspects?

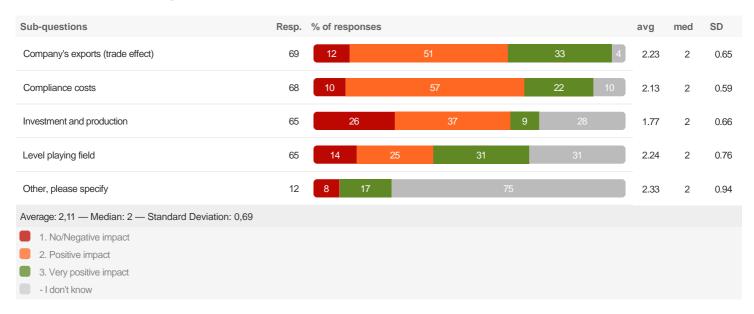


Review issue 'Optimisation of licensing architecture' To optimise the licensing architecture in the EU, a number of review actions are under consideration, including the introduction of additional European Union General Export Authorisations (EUGEAs), which are trade facilitation measures that exempt certain exports to specified destinations from individual licensing requirements and only require reporting of these exports by the exporter.

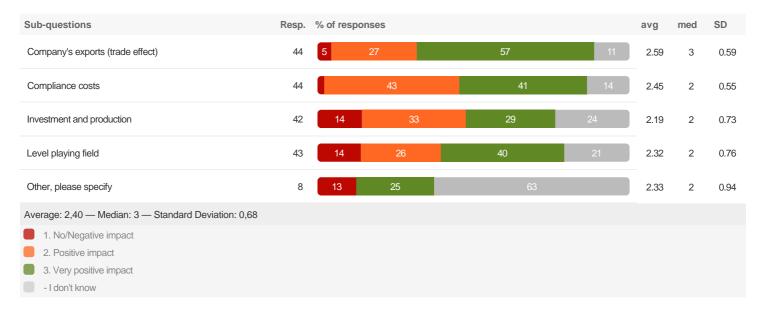
44. Please select from which of the following EU General Export Authorisations your company would expect to highly benefit.



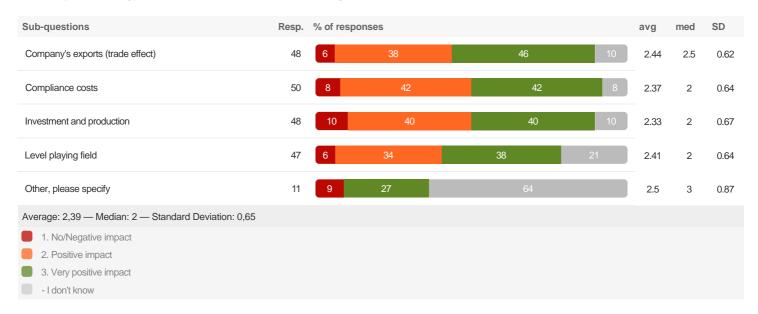
45. Could you please rate the economic impact of the introduction of an EU General Export Authorisation for low-value shipments on the following aspects?



46. Could you please rate the economic impact of the introduction of an EU General Export Authorisation for encryption on the following aspects?



47. Could you please rate the economic impact of the introduction of an EU General Export Authorisation for intracompany technology transfers for R&D on the following aspects?

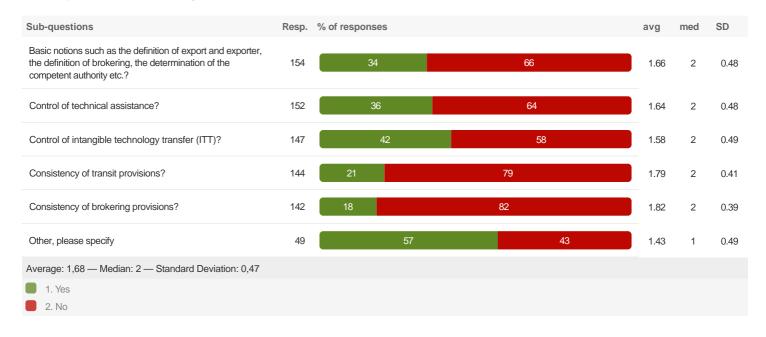


48. Could you please rate the economic impact of the introduction of an EU General Export Authorisation for intra-EU transfers of Annex IV items large projects on the following aspects?



Review issue 'Legal clarifications/amendments'Under the heading of an EU system update involving changes to existing regulations a number of legal clarifications and amendments are being considered.

49. Do you see a need for legal clarification on:



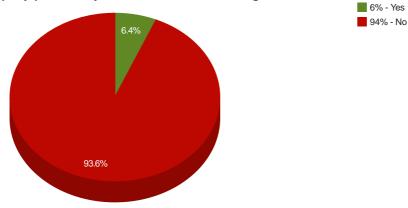
49B. If yes, which changes would you propose and why?

If yes, which changes would you propose and why? Basic notions such as the definition of export and exporter, the definition of	70141	,, or tota	l respondents			%
brokering, the determination of the competent authority etc.?	15					3%
Control of technical assistance?	10					2%
Control of intangible technology transfer (ITT)?	13					2%
Consistency of transit provisions?	5					1%
Consistency of brokering provisions?	2					0%
Other, please specify	17					3%
Total respond Skipped ques			20%	40%	60%	

Review option 'EU system modernisation' This review option covers the modernisation of existing controls, including adding a new dimension for controlling exports of cyber-surveillance technologies. This would potentially involve: Apply human security criteria to exports of cyber-surveillance technologies Obligatory self-regulation on the part of industry producing cyber-surveillance technologies Introduction of EU autonomous list for cyber-surveillance technologiesVia technical or descriptive list Introduction of EU cyber-surveillance catch-all mechanismDedicated catch-all for cyber-surveillance technologies or application of general catch-all

No agreed definition of 'cyber-surveillance technologies' has been created at the EU level thus far, but it could potentially include certain types of the following technologies: Mobile telecommunications interception or jamming equipmentIP Network Surveillance SystemsIntrusion SoftwareLawful Intercept data retention and mediationBig data and analyticsDigital forensicsLocation tracking devicesBiometrics

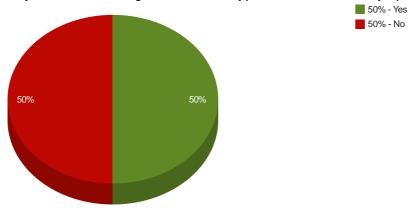
50. Does your company produce cyber-surveillance technologies?



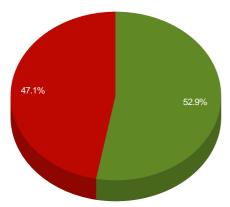
51. Please indicate which types of cyber-surveillance technologies your company produces.

Response	Total	% of responses			%
Mobile telecommunications interception or jamming equ	ipment 5				29%
IP Network Surveillance Systems	5				29%
Intrusion Software	2				12%
Lawful Intercept data retention and mediation	4				24%
Big data and analytics	4				24%
Digital forensics	2				12%
Location tracking devices	1				6%
Biometrics	0				0%
Other, please specify	3				18%
	Total respondents: 17 Skipped question: 270	0% 20%	40%	60%	

52. Are you aware of exports of cyber-surveillance technologies from the EU that may pose a threat in terms of security or pose a risk of human rights violations?



53. Are you aware of exports of cyber-surveillance technologies from third countries that may pose a threat in terms of security or pose a risk of human rights vi...

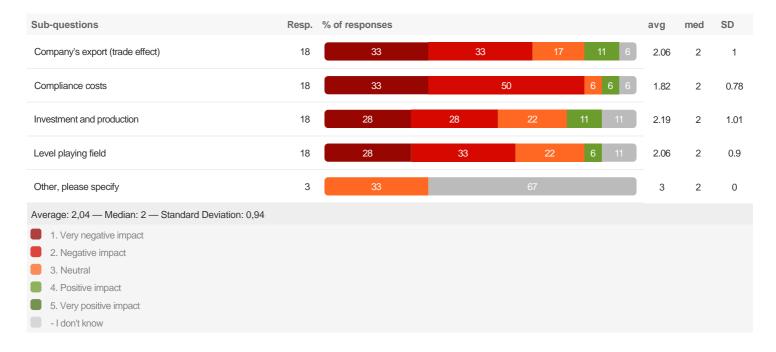


53% - Yes

47% - No

n=17

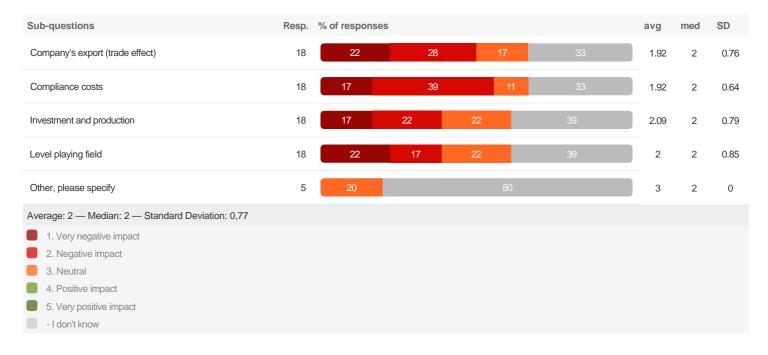
54. Could you please rate the potential impact of licensing authorities applying human security criteria to exports of cyber-surveillance technologies for the following aspects?



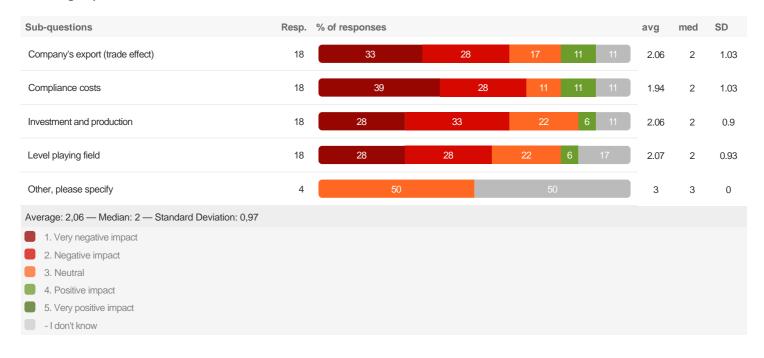
55. Could you please rate the potential impact of obligatory self-regulation on the part of the industry producing cyber-surveillance technologies for the following aspects?



56. Could you please rate the potential impact of introducing an EU autonomous list for cyber-surveillance technologies for the following aspects?



57. Could you please rate the potential impact of introducing an EU cyber-surveillance catch-all mechanism for the following aspects?



58. Please list the review actions which are perceived to have a strong positive economic impact on your company.



59. Please list the review actions which are perceived to have a strong negative economic impact on your company.

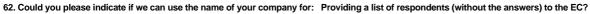


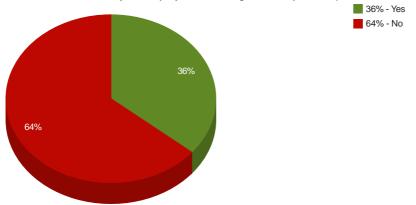
60. Please list the review actions which are perceived to have a strong positive security impact on your company.



61. Please list the review actions which are perceived to have a strong negative security impact on your company.

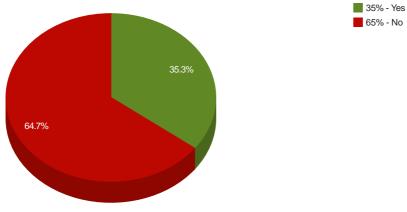






n=286

63. Could you please indicate if we can use your contact details for:Contacting you for further contribution to the study?



64. Please enter the name of your company:



65. Please enter the email address on which we may contact you for further contribution to the study:



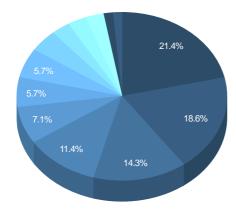
Powered by CheckMarket 29-07-2015 08:01


Export controls - Business Associations

Status: Start date: End date: Live: Questions:	Closed 29-05-2015 19-07-2015 52 days 59	Partial completes: Screened out: Reached end: Total responded:	45 (64,3%) 0 (0%) 25 (35,7%) 70
Panel Panelist count: Bounced: Declined:	45 0 (0%) 1 (2,2%)	Partial completes: Reached end: Responses:	4 (50%) 4 (50%) 8 (17,8%)
Non-panel Responses: Start page views:	62 335	Partial completes: Screened out: Reached end:	41 (66,1%) 0 (0%) 21 (33,9%)

Overview of sector and association This first set of questions aims at getting an overview of your industry and association collecting general information on your sector and members.

1. Which industry does your association represent?





2. You indicated that the industry your association represents can be classified as 'Other manufacturing', please specify which industry your association represents.

Response	Total	% of total respondents			%
Open answer	10				14%
	Total respondents: 10 Skipped question: 48	0% 20%	40%	60%	

3. You indicated that the industry your association represents can be classified as 'Other non-manufacturing', please specify which industry your association represents.

Response	Total	% of total	respondents			%
Open answer	4					6%
	Total respondents: 4 Skipped question: 54	0%	20%	40%	60%	

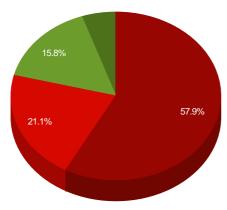
4. If you are a national (industry) association, in which Member State are you based?

Response	Total	I % of responses	%
Belgium	1		3%
Czech Republic	1		3%
Denmark	2		5%
Finland	1		3%
France	2		5%
Germany	11		29%
Hungary	1		3%
Ireland	1		3%
Italy	2		5%
Lithuania	1		3%
Netherlands	1		3%
Portugal	1		3%
Spain	5		13%
Sweden	3		8%
United Kingdom	2		5%
I am not a national association	3		8%
	Total respondents: 38 Skipped question: 20	0% 20% 40% 60% 80%	

5. Could you please select the types of members of your association?

Response	Total	% of responses			%
Individuals	9				16%
Companies	48				83%
Associations/Federations	11				19%
Others	3				5%
	Total respondents: 58 Skipped question: 0	0% 20%	40%	60%	

6. How many companies does your association represent?



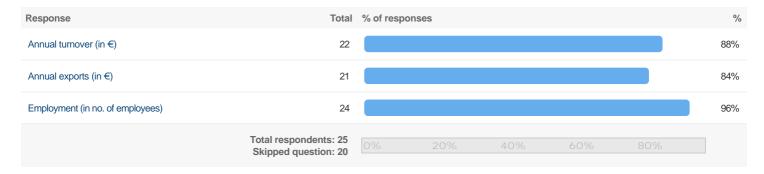


n=38

7. What is the share of SMEs?

Response	Total	% of responses			%
0-25%	4				11%
26-50%	5				14%
51-75%	9				25%
76-100%	18				50%
	Total respondents: 36 Skipped question: 9	0% 20%	40%	60%	

8. Please provide the following information on your members (i.e. totals of all members) in terms of:



Importance of dual-use items in turnover, trade and competition This section aims at collecting data on the importance of dual-use products for your industry and gathering information on competition issues in your sector.

9. Could you please estimate the share of turnover corresponding to the production of dual-use items?

Response	Total	% of responses	3			%
0-10%	9					23%
11-25%	5					13%
26-50%	5					13%
51-100%	7					18%
l don't know	13					33%
	Total respondents: 39 Skipped question: 0	0%	20%	40%	60%	

10. Could you please estimate the share of exports corresponding to the production of dual-use items?

Response	Total	% of responses			%
0-10%	12				31%
11-25%	3				8%
26-50%	4				10%
51-100%	9				23%
I don't know	11				28%
	Total respondents: 39 Skipped question: 0	0% 20%	40%	60%	

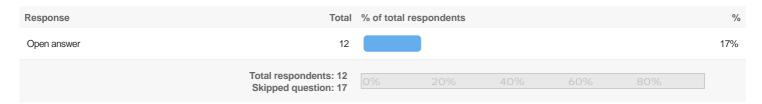
11. Could you please estimate the share of employment corresponding to the production of dual-use items?

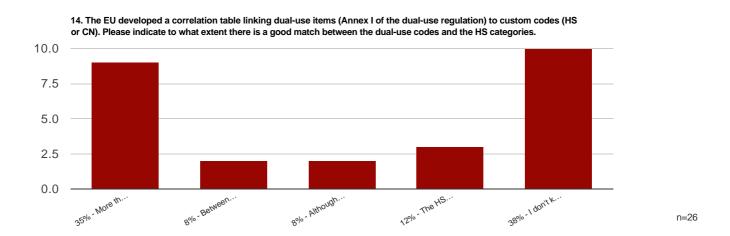
Response	Total	% of responses			%
0-10%	11				28%
11-25%	3				8%
26-50%	6				15%
51-100%	7				18%
I don't know	12				31%
	Total respondents: 39 Skipped question: 0	0% 20%	40%	60%	

12. Please select the HS codes of dual-use products typically exported by your members.

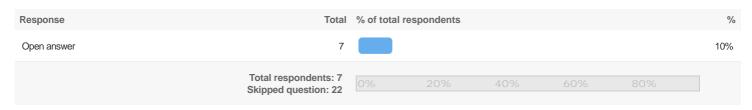
Response	Tot	tal	% of responses	%
HS84: Nuclear reactors, boilers, machinery and mecha appliances; parts thereof	nical 1	2		46%
HS85: Electrical machinery and equipment and parts the recorders and reproducers, television image and sound reproducers, and parts and accessories of such articles.	recorders and 1	7		65%
HS88: Aircraft, spacecraft, and parts thereof		6		23%
HS90: Optical, photographic, cinematographic, measure precision, medical or surgical instruments and apparatus accessories thereof		2		46%
HS27: Mineral fuels, mineral oils and products of their bituminous substances; mineral waxes	distillation;	1		4%
HS71: Natural or cultured pearls, precious or semi-pre- precious metals, metals cladwith precious metal, and a imitation jewellery; coin		2		8%
HS39: Plastics and articles thereof		2		8%
HS29: Organic chemicals		1		4%
HS38: Miscellaneous chemical products		2		8%
HS89: Ships, boats and floating structures		4		15%
HS73: Articles of iron or steel		4		15%
HS72: Iron and steel		1		4%
HS87: Vehicles other than railway or tramway rolling-sto and accessories thereof	ock, and parts	5		19%
HS40: Rubber and articles thereof		2		8%
HS76: Aluminum and articles thereof		3		12%
HS49: Printed books, newspapers, pictures and other printing industry; manuscripts, typescripts and plans	roducts of the	1		4%
HS28: Inorganic chemicals; organic or inorganic comp precious metals, of rare-earth metals, of radioactive ele- isotopes		1		4%
HS30: Pharmaceutical products		2		8%
HS32: Tanning or dyeing extracts; tannins and their deripigments and other colouring matter; paints and varnish other mastics; inks		1		4%
HS70: Glass and glassware		3		12%
Other, please specify		4		15%
	Total respondents: 2 Skipped question:		0% 20% 40% 60% 80%	

13. If possible, please provide the specific HS(4 or 6-digit)/CN (8 digit) or Dual-Use Classification Number (as per Annex I to Regulation 428/2009) of the 10 dual-use products most commonly exported by your members.

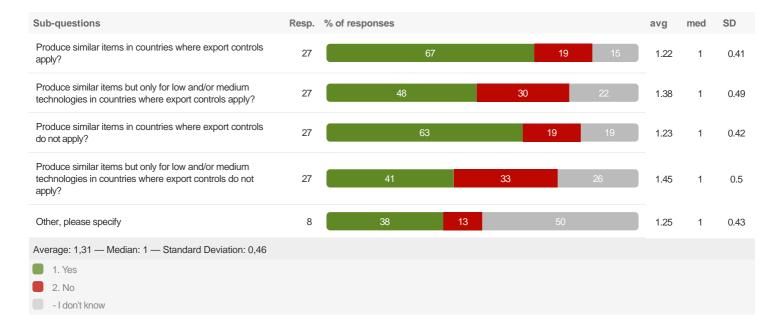




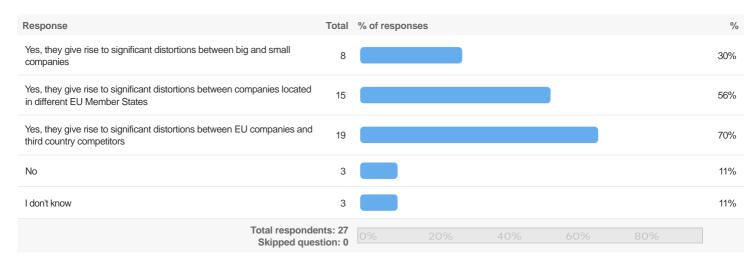
15. If you can provide more information on which specific HS codes are particularly strong or weak in representing dual-use products, please provide this information in the box below.



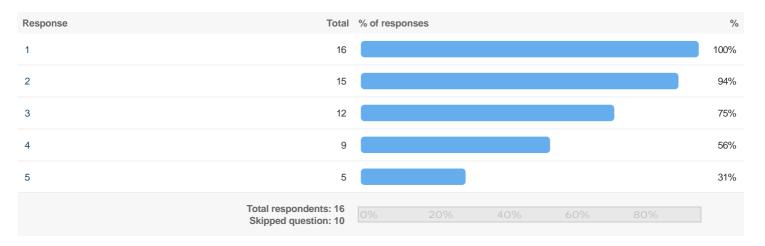
16. With respect to competition from third countries, do you experience that the industries in these countries:



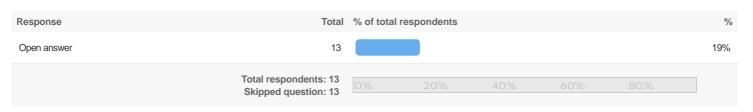
17. Do the current dual-use export controls affect competition or the level-playing field in your sector?



18. You indicated that the current dual-use export controls give rise to significant distortions between EU companies and third country competitors. Please specify the top 5 third country destinations of concern, 1 being the most important and 5 being the least important.

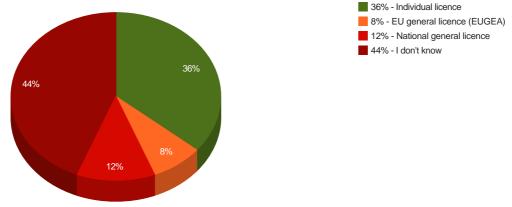


19. Please enter below any additional comments on the distortions of competition and destinations of concern.

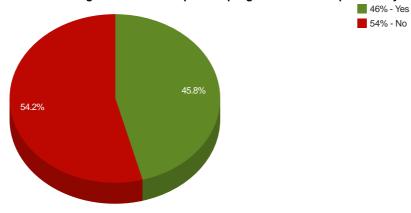


The licensing of dual-use items and export control management This section aims at clarifying the types of licences used for dual-use products in your industry, the obtaining and managing of licences for dual-use items and the related compliance costs.

20. What types of licence do the members of your association use most often to export dual-use items?



21. Do you have information or insights into the compliance programmes of companies in your association?

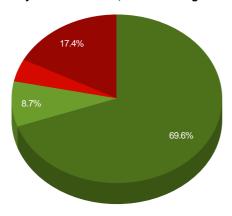


n=24

22. Please estimate the share of the companies in your association that have:

Response	Total	% of values				%
A formalised internal compliance programme	740					67%
An informal internal compliance programme	205					19%
No internal compliance programme at all	155					14%
	Total value assigned: 1100 Skipped question: 15	0%	20%	40%	60%	

23. In the companies of your association, the obtaining and managing of licences for dual-use items is usually done:

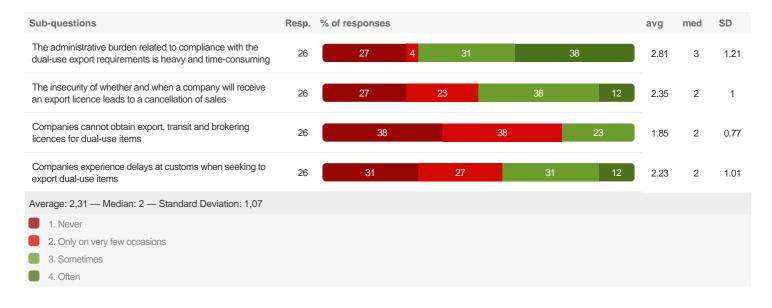


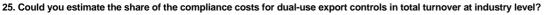
70% - Internally/in-house staff with dedicated persons
9% - Internally/in-house staff but not with dedicated persons

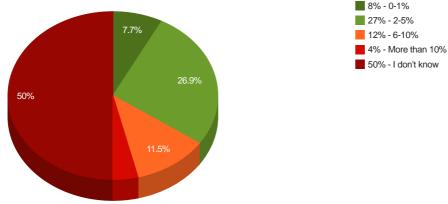
4% - Externally (lawyers, consultants etc.)

17% - I don't know

24. To what extent have members of your association informed you about the following difficulties in dual-use exports?

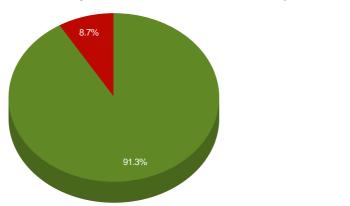






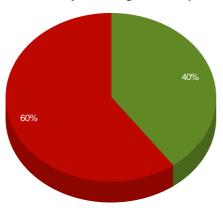
Technology transfers, brokering and transit controls This section aims at collecting information on the potential impacts of the export controls on the co-operation between your members with research partners and brokers/freight forwarder/transporting companies.

26. Do the companies members of your association work with research partners such as academia and institutes?



n=23

27. Are export controls currently affecting this co-operation?



40% - Yes 60% - No

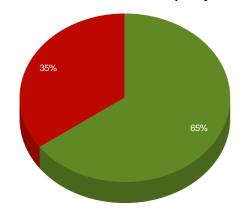
9% - No

n=20

28. How are export controls currently affecting this co-operation?

Response	Total	l % of total respondents				
Open answer	7					10%
	Total respondents: 7 Skipped question: 18	0% 20%	40%	60%		

29. Do export controls affect the innovative capacity of the sector?

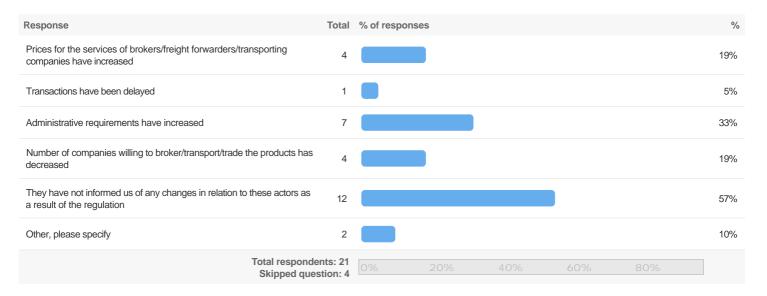


65% - Yes 35% - No

30. How do export controls affect the innovative capacity of the sector?

Response	Total	% of total responder	nts		%
Open answer	12				17%
	Total respondents: 12 Skipped question: 13	0% 20%	40%	60%	

31. In 2009 brokers/freight forwarder/transporting companies also became subject to dual-use trade controls. Since then, please indicate if members in your association have reported any of the following changes in the co-operation with these actors.



Social and environmental impacts This section aims at identifying the potential impacts and effects of the dual-use items produced by your sector on the society and the environment.

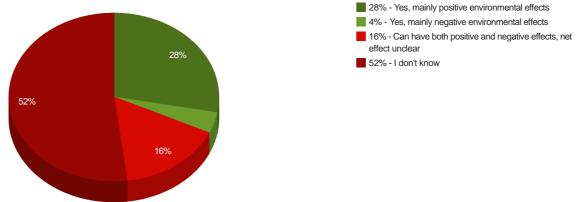
32. Do the dual-use items produced by your members generate any of the following social impacts?

Response	Total	% of respon	ses			%
Health and safety risks in the production and trade of these dual-use items	3					12%
Health and safety risks in the use or consumption of these dual-use items	2					8%
Risks to security resulting from the use or consumption of these dual-use items	2					8%
Positive effects on security resulting from the use or consumption of these dual-use items	7					28%
I don't know about any social effects related to the dual-use items produced by our members	14					56%
Other social effects:	5					20%
Total respond Skipped que		0%	20%	40%	60%	

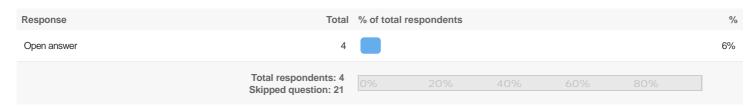
33. In the production and trade of dual-use items in your sector, which of the following environmental effects are most relevant to your members?

Response	Total	% of responses	%
Air pollution and emissions	5		20%
Water pollution	1		4%
Waste generation	4		16%
Energy and resource use	5		20%
I don't know about any environmental effects related to the production and trade of dual-use items	17		68%
Other environmental effects:	3		12%
Total responde Skipped que			

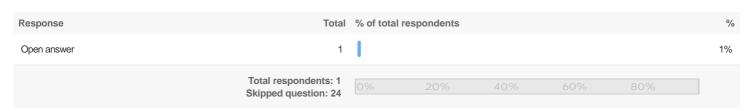
34. Does the use/consumption of the dual-use items of your members generate any environmental effects?

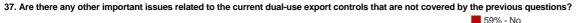


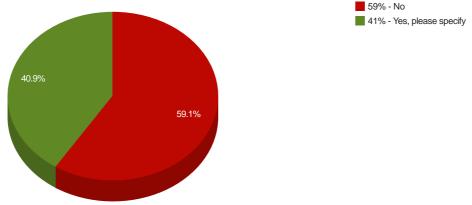
35. You indicated that the use/consumption of the dual-use items of your members generate mainly positive environmental effects. Please specify which effects.



36. You indicated that the use/consumption of the dual-use items of your members generate mainly negative environmental effects. Please specify which effects.

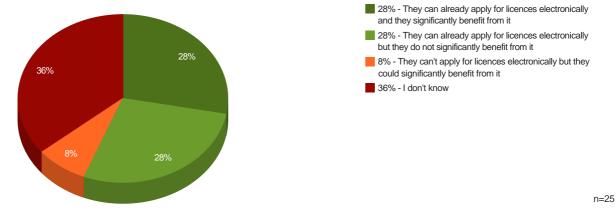




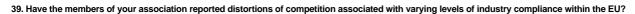


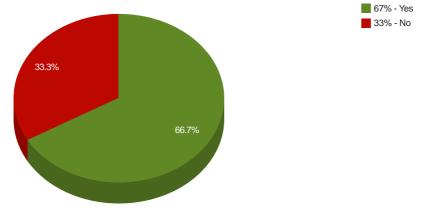
Assessing the impact of review options This section aims at identifying the potential impacts of the following review issues on the members of your association. Review issue 'Develop EU export control network' The Communication 'The Review of export control policy: ensuring security and competitiveness in a changing world' identifies options to enhance information exchange and develop IT infrastructure.

38. Please indicate which of the following statements most closely represents the situation of the members of your association in relation to a standardised IT s...

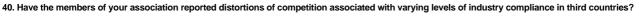


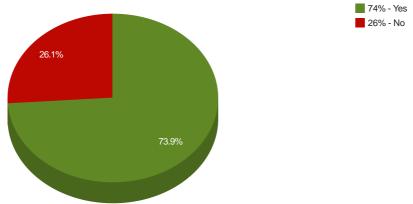
Review issue 'Private Sector Partnership' The Communication 'The Review of export control policy: ensuring security and competitiveness in a changing world' identifies options to forge a partnership with the private sector, and suggests in particular to facilitate controls by setting clear industry compliance standards and enhancing transparency and outreach to companies.





n=24

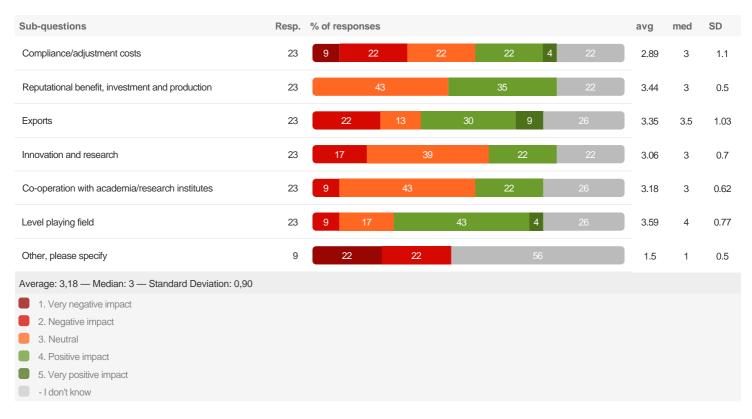




41. In view of supporting and facilitating the dual-use export procedures and ensuring a level-playing field, how would you assess the impact of the following measures on the members of your association?

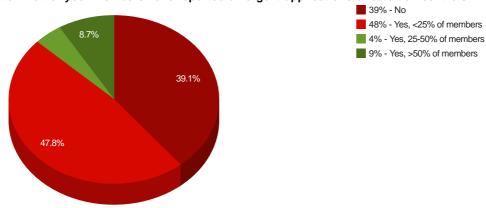


42. Could you please rate the impact of consistent EU-wide legal requirements for industry compliance, combined with transparency and outreach, on the following aspects?



Review issue 'Catch-all controls' Currently, there is some degree of divergence in the way EU Member States apply the catch-all clause in the EU dual-use Regulation (Art. 4), which makes dual-use items that are not included in the control list (Annex I) subject to control if they are or may be used in connection with a WMD (nuclear, biological, chemical weapon) end-use, a military end-use in an embargoed destination, or for use as parts or components of previous illegally exported military items.

43. Could you indicate whether your members have reported divergent applications of catch-all controls in the EU?

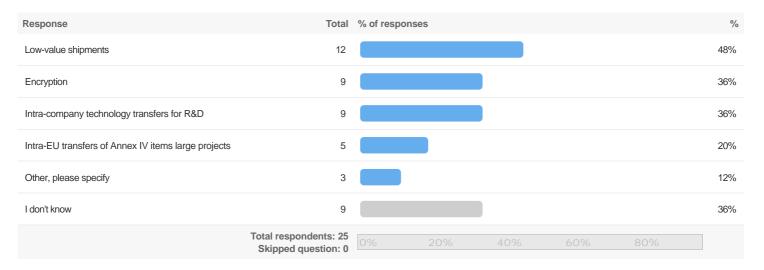


44. Could you please rate the impact of the differences in application/interpretation of catch-all controls in EU Member States on the competitiveness of your members?

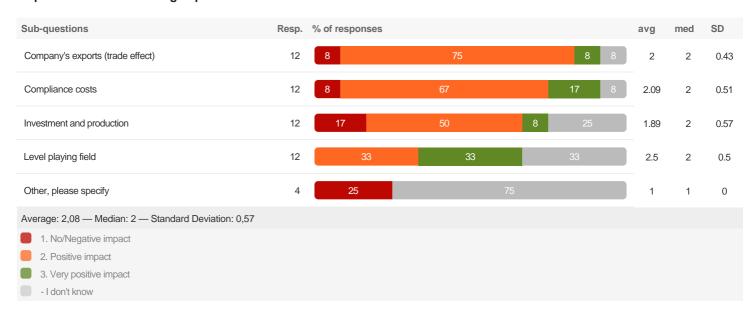


Review issue 'Optimisation of licensing architecture' To optimise the licensing architecture in the EU, a number of review actions are under consideration, including the introduction of additional European Union General Export Authorisations (EUGEAs), which are trade facilitation measures that exempt certain exports to specified destinations from individual licensing requirements and only require reporting of these exports by the exporter.

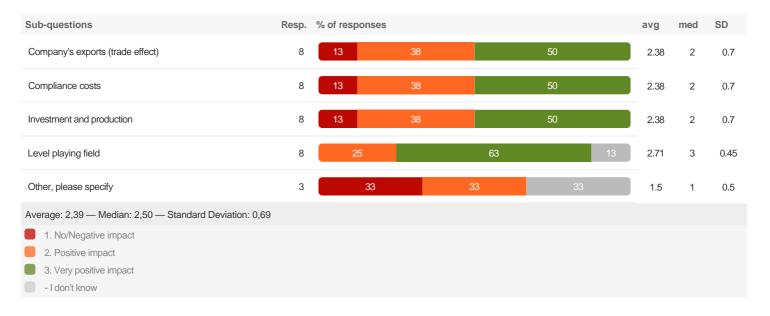
45. Please select from which of the following EU General Export Authorisations the members of your association would expect to highly benefit.



46. Could you please rate the economic impact of the introduction of an EU General Export Authorisation for low-value shipments on the following aspects?



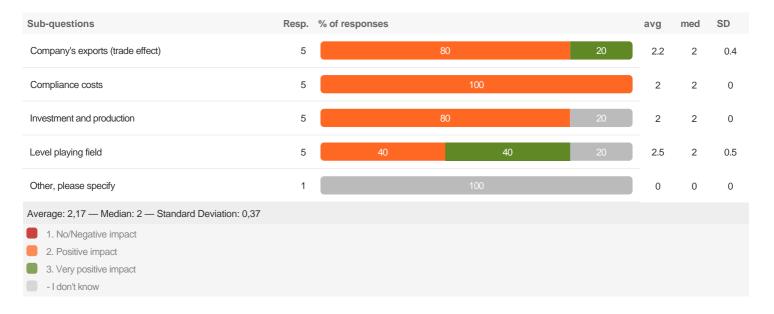
47. Could you please rate the economic impact of the introduction of an EU General Export Authorisation for encryption on the following aspects?



48. Could you please rate the economic impact of the introduction of an EU General Export Authorisation for intracompany technology transfers for R&D on the following aspects?

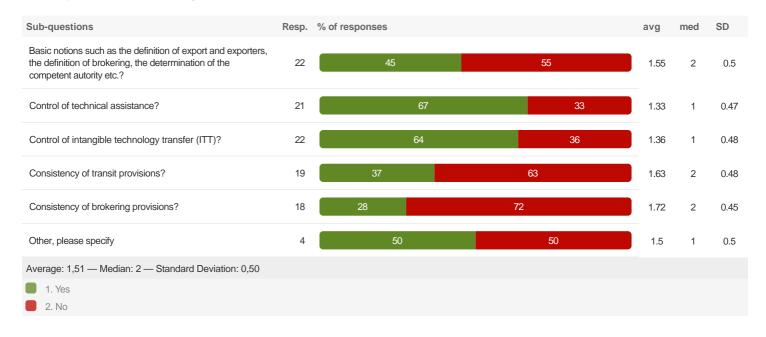


49. Could you please rate the economic impact of the introduction of an EU General Export Authorisation for intra-EU transfers of Annex IV items large projects on the following aspects?



Review issue 'Legal clarifications/amendments'Under the heading of an EU system update involving changes to existing regulations a number of legal clarifications and amendments are being considered.

50. Do you see a need for legal clarification on:



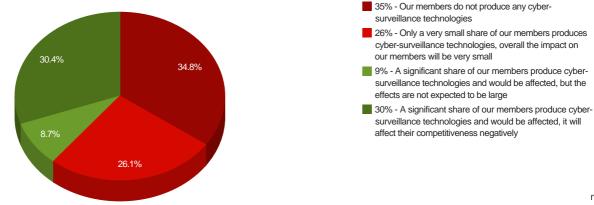
50B. If yes, which changes would you propose and why?

If yes, which changes would you propose and why?	Total % of total respondents	%
Basic notions such as the definition of export and exporters, the definition of brokering, the determination of the competent autority etc.?	3	4%
Control of technical assistance?	4	6%
Control of intangible technology transfer (ITT)?	3	4%
Consistency of transit provisions?	1	1%
Consistency of brokering provisions?	1	1%
Other, please specify	2	3%
Total respon Skipped ques		80%

Review option 'EU system modernisation' This review option covers the modernisation of existing controls, including adding a new dimension for controlling exports of cyber-surveillance technologies. This would potentially involve: Apply human security criteria to exports of cyber-surveillance technologies Obligatory self-regulation on the part of industry producing cyber-surveillance technologies Introduction of EU autonomous list for cyber-surveillance technologiesVia technical or descriptive list Introduction of EU cyber-surveillance catch-all mechanismDedicated catch-all for cyber-surveillance technologies or application of general catch-all

No agreed definition of 'cyber-surveillance technologies' has been created at the EU level thus far, but it could potentially include certain types of the following technologies: Mobile telecommunications interception or jamming equipment IP Network Surveillance Systems Intrusion Software Lawful Intercept data retention and mediation Big data and analytics Digital forensics Location tracking devices Biometrics





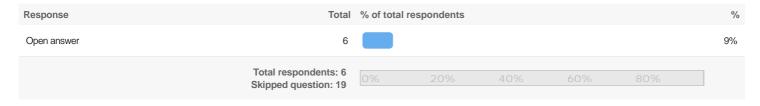
52. Please list the review actions which are perceived to have a strong positive economic impact on your members.

Response	Total	I % of total respondents					%
Open answer	13						19%
	Total respondents: 13 Skipped question: 12	0%	20%	40%	60%		

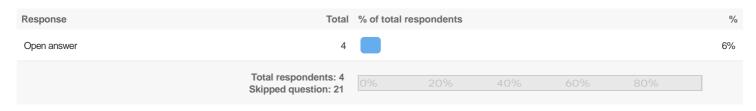
53. Please list the review actions which are perceived to have a strong negative economic impact on your members.

Response	Total	% of total respondents			%
Open answer	11				16%
	Total respondents: 11 Skipped question: 14	0% 20%	40%	60%	

54. Please list the review actions which are perceived to have a strong positive security impact on your members.



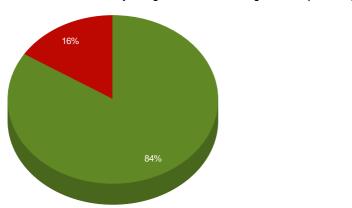
55. Please list the review actions which are perceived to have a strong negative security impact on your members.



56. Could you please indicate if we can use the name of your organisation for: Providing a list of respondents (without the answers) to the EC?

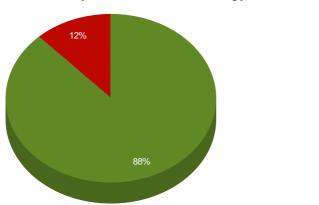
84% - Yes 16% - No

88% - Yes 12% - No



n=25

57. Could you please indicate if we can use your contact details for:Contacting you for further contribution to the study?



n=25

58. Please enter the name of your organisation:



59. Please enter the email address on which we may contact you for further contribution to the study:



Powered by CheckMarket 29-07-2015 18:08

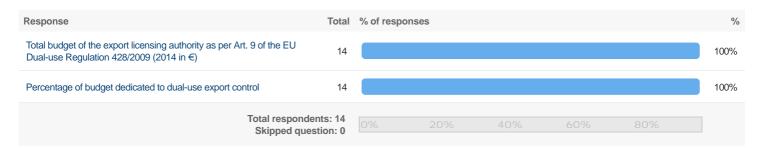
Export controls - Licensing authorities

Status:	Closed	Partial completes:	0 (0%)
Start date:	01-06-2015	Screened out:	0 (0%)
End date:	05-07-2015	Reached end:	14 (100%)
Live:	35 days	Total responded:	14
Questions:	51		

1. Current system

Resources dedicated to dual-use export control

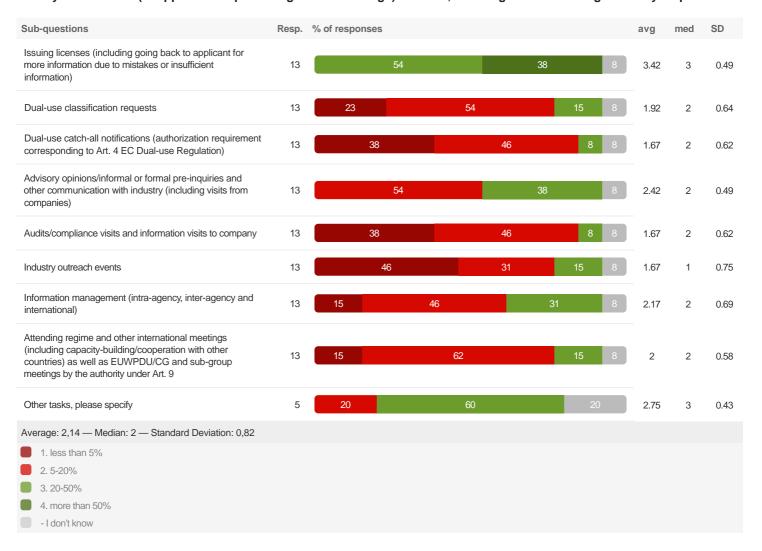
1. Could you please specify the total resources dedicated to dual-use export control and related activities?



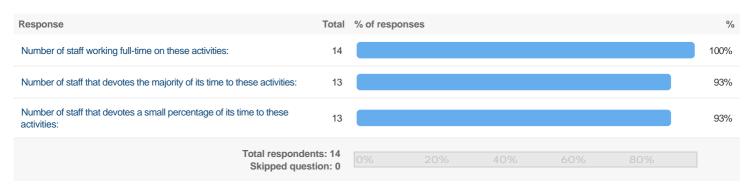
2. Could you please specify the source of your revenue?

Response	Total	% of response	onses			%
Government budget	14					100%
Fees paid by industry	1					7%
Other, please specify	0					0%
	Total respondents: 14 Skipped question: 0	0%	20%	40%	60%	

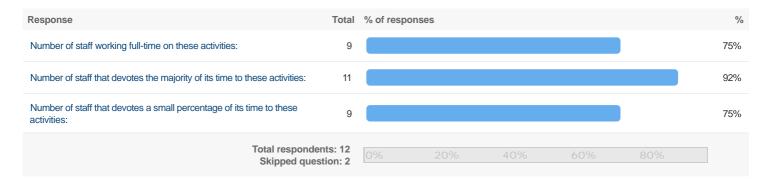
3. Could you indicate the share of total resource (budget, including staff costs) dedicated to dual-use export control per activity listed below (in approximate percentage terms or range) for 2014, referring to the licensing authority as per Art. 9:



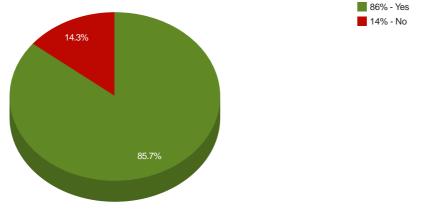
4. How many staff in your organisation are involved in the activities listed under the previous question (including licensing processing, legal, technical, and/or policy)?



5. Do you have an estimate of combined staff time from other government departments, agencies and ministries in relation to the implementation and enforcement of the dual-use regulation?



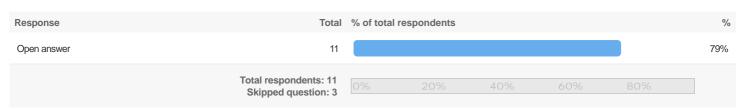
6. Do you use external expertise (e.g. from other EU Member States, other authorities or private sector)?



7. You indicated you use external expertise. To which parts of the process does this mainly relate?

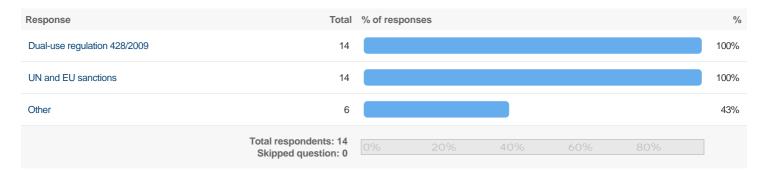
Response	Total	% of res	sponses			%
Technical classification	11					92%
Regime proposals and statements	6					50%
Legal expertise	3					25%
Other, please specify	4					33%
	Total respondents: 12 Skipped question: 2	0%	20%	40%	60%	

8. What are the costs of these services as a percentage of your licensing authority's overall dual-use budget in 2014?

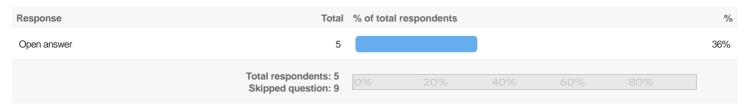


n=14

9. How do overall dual-use related costs relate to the scope of the current legislation in approximate percentage or percentage range for 2014?

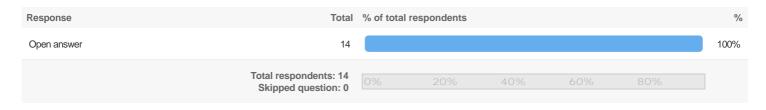


10. You selected 'Other'. Could you please specify this answer below?



Implementation challenges

11. What are the main challenges linked to the management of dual-use export controls based on the EU Dual-use Regulation 428/2009 (e.g. staff resources)?

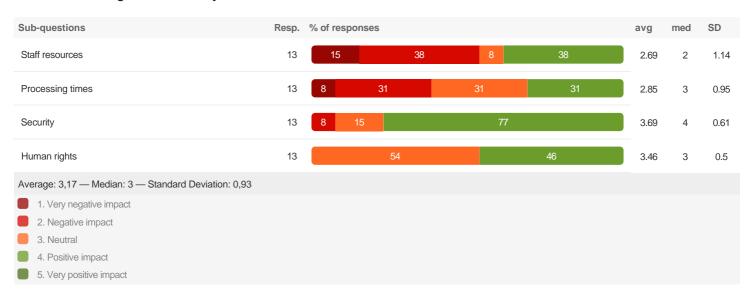


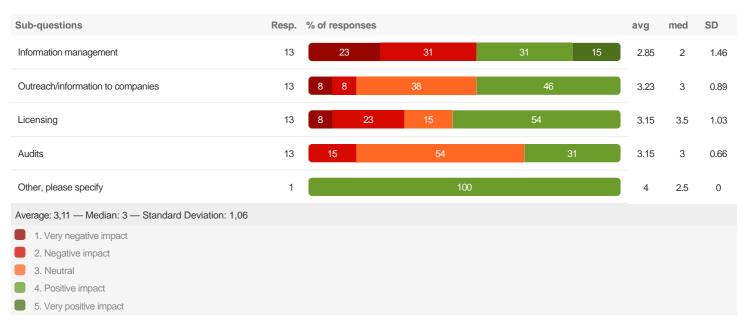
2. Review options

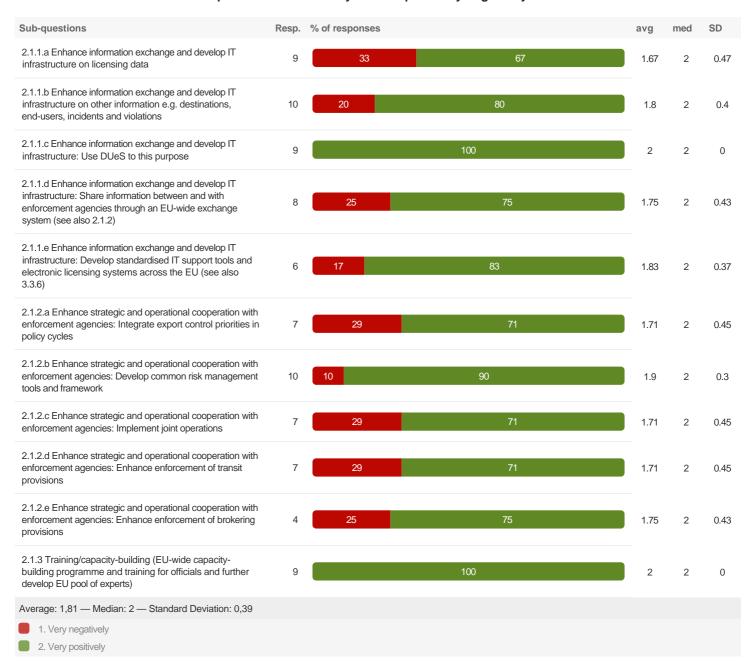
Review option 2: Implementation and enforcement support

Review issue 2.1: Develop EU export control networkReview actions:2.1.1 Enhance information exchange and develop IT infrastructureOn licensing dataOn other information e.g. destinations, end-users, incidents and violationsUse DUeS to this purposeShare information between and with enforcement agencies through an EU-wide exchange system (see also 2.1.2)Develop standardised IT support tools and electronic licensing systems across the EU (see also 3.3.6) 2.1.2 Enhance strategic and operational cooperation with enforcement agenciesIntegrate export control priorities in policy cyclesDevelop common risk management tools and frameworkImplement joint operationsEnhance enforcement of transit provisionsEnhance enforcement of brokering provisions2.1.3 Training/capacity-building (EU-wide capacity-building programme and training for officials and further develop EU pool of experts)

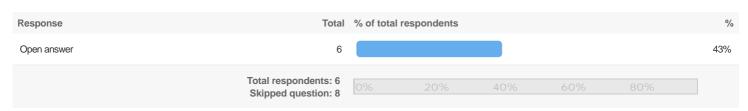
12. Please rate the impact of these review actions in terms of administrative burden for your authority, as well as in terms of human rights and security:





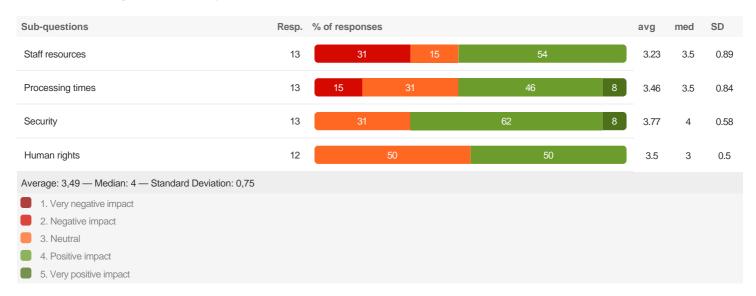


15. Additional comments:

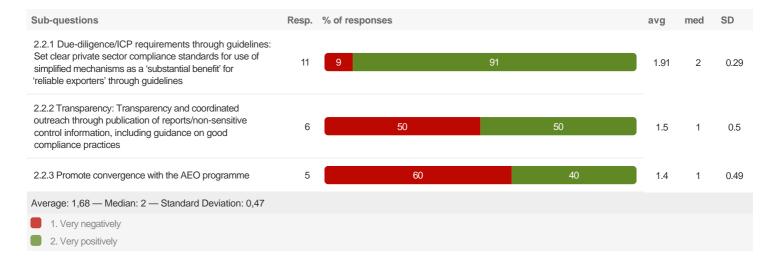


Review issue 2.2: Private Sector partnership Review actions: 2.2.1 Due-diligence/ICP requirements through guidelines: Set clear private sector compliance standards for use of simplified mechanisms as a 'substantial benefit' for 'reliable exporters' through guidelines 2.2.2 Transparency: Transparency and coordinated outreach through publication of reports/non-sensitive control information, including guidance on good compliance practices 2.2.3 Promote convergence with the AEO programme

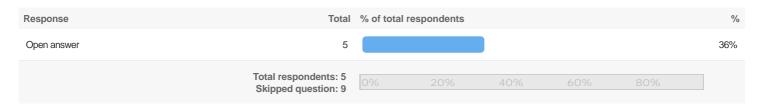
16. Please rate the impact of these review actions in terms of administrative burden for your authority, as well as in terms of human rights and security:





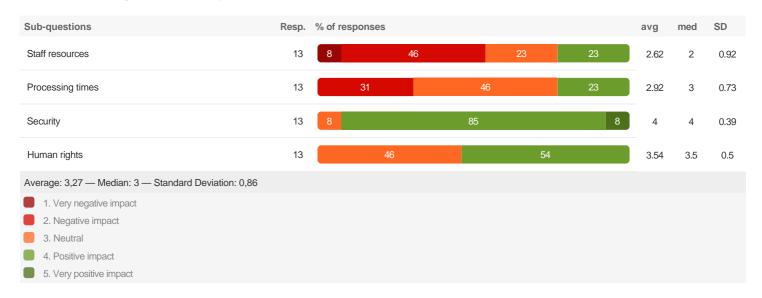


19. Additional comments:



Review issue 2.3: Strengthen implementation of ITT controls Review actions: 2.3.1 Provide guidance 2.3.2 Outreach to the academic research community 2.3.3 Codes of conduct for scientists

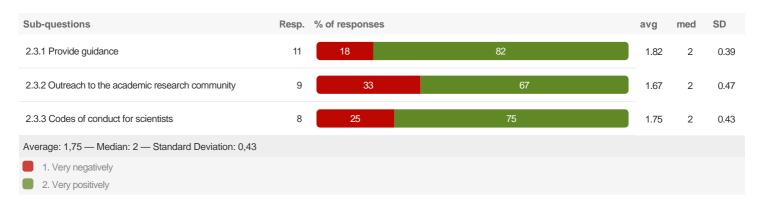
20. Please rate the impact of these review actions in terms of administrative burden for your authority, as well as in terms of human rights and security:



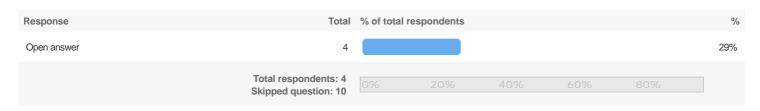
21. With respect to staff resources, please rate the impact of these review actions on the following aspects:



22. Please indicate which of the specific actions affect you most positively/negatively:



23. Additional comments:

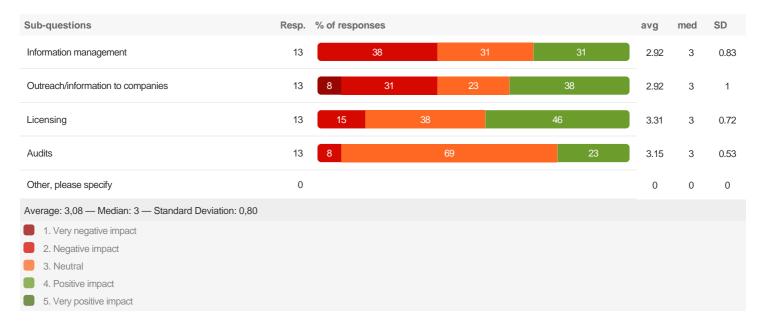


Review issue 2.4: Rapid reaction to technological changes and active contribution to control list discussions in regimes Review actions: 2.4.1 'EU technological reaction capacity' mechanism (based on expertise in EU MS authorities and structured engagement with industry) 2.4.2 Guidance on emerging technologies 2.4.3 Set up effective mechanism for regular update of EU control list drawing on MS expertise

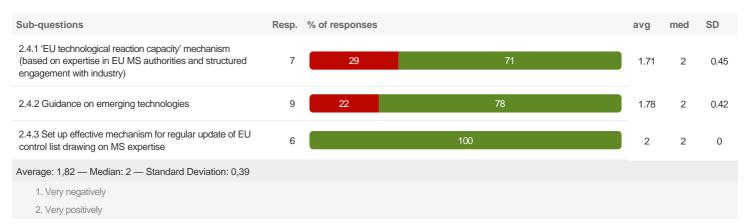
24. Please rate the impact of these review actions in terms of administrative burden for your authority, as well as in terms of human rights and security:



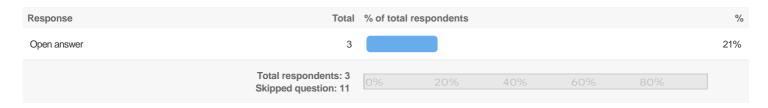
25. With respect to staff resources, please rate the impact of these review actions on the following aspects:



26. Please indicate which of the specific actions affect you most positively/negatively:

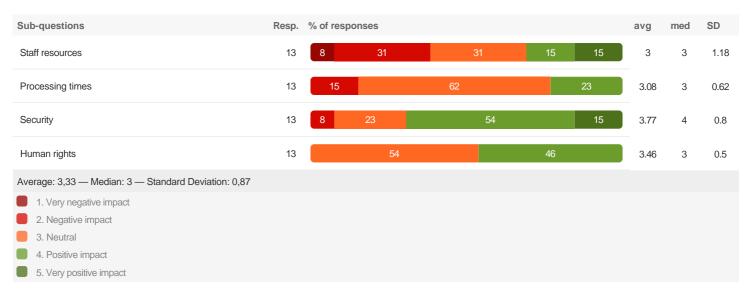


27. Additional comments:



Review issue 2.5: Promote global convergence of export controls Review actions: 2.5.1 Promote coherent, comprehensive, unified EU representation in the regimes 2.5.2 Active outreach, cooperation and assistance to partner countries 2.5.3 Develop export control dialogues with key trading partners: To avoid 'conflicting regulatory requirements' and reduce 'administrative burden on export-oriented industries'

28. Please rate the impact of these review actions in terms of administrative burden for your authority, as well as in terms of human rights and security:



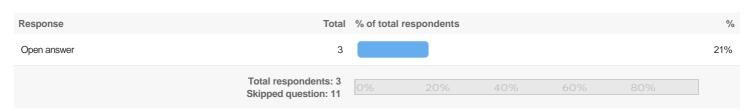
29. With respect to staff resources, please rate the impact of these review actions on the following aspects:



30. Please indicate which of the specific actions affect you most positively/negatively:



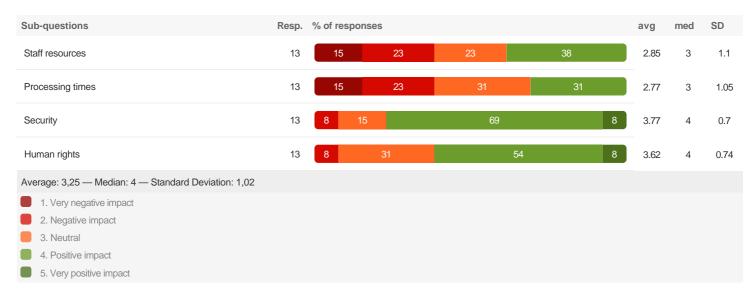
31. Additional comments:



Review option 3: EU system update (option 2+ upgrades of existing regulations)

Review issue 3.1: Catch-all convergence Review actions: 3.1.1 Definition: Harmonise notion of catch-all controls across the EU 3.1.2 Information exchange: Regular information exchange and establish EU catch-all database (partly shared with customs and partly made public and thus accessible to companies) 3.1.3 Consultation process: Strengthen consultation to ensure EU-wide application and reinforce no-undercut policy

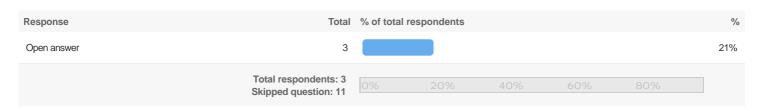
32. Please rate the impact of these review actions in terms of administrative burden for your authority, as well as in terms of human rights and security:







35. Additional comments:

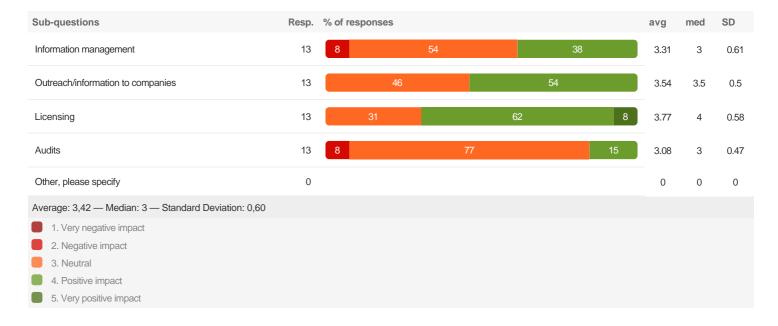


Review issue 3.2: Critical re-evaluation of EU transfers Review actions: 3.2.1 Review of Annex IV: Update list and reduce to most sensitive items 3.2.2 Introduce EUGEA for intra-EU transfers: Including technology transfers, combined with post-shipment verification

36. Please rate the impact of these review actions in terms of administrative burden for your authority, as well as in terms of human rights and security:



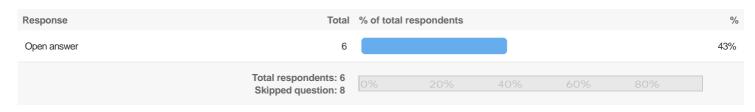
37. With respect to staff resources, please rate the impact of these review actions on the following aspects:



38. Please indicate which of the specific actions affect you most positively/negatively:

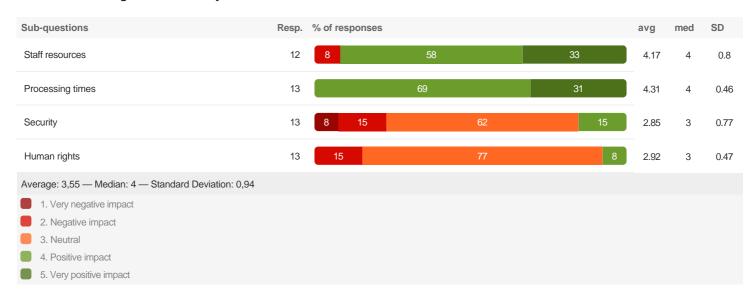


39. Additional comments:

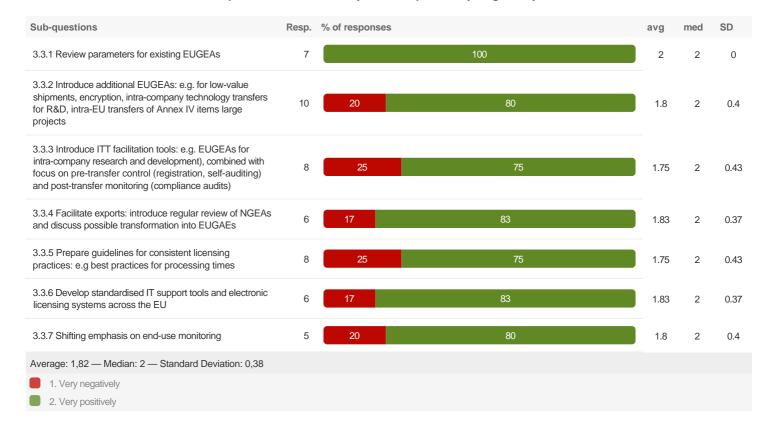


Review issue 3.3: Optimisation of licensing architecture Review actions: 3.3.1 Review parameters for existing EUGEAs 3.3.2 Introduce additional EUGEAs: e.g. for: low-value shipments encryption intracompany technology transfers for R&D intra-EU transfers of Annex IV items large projects 3.3.3 Introduce ITT facilitation tools: e.g. EUGEAs for intra-company research and development), combined with focus on pre-transfer control (registration, self-auditing) and post-transfer monitoring (compliance audits) 3.3.4 Facilitate exports: introduce regular review of NGEAs and discuss possible transformation into EUGAEs3.3.5 Prepare guidelines for consistent licensing practices: e.g best practices for processing times3.3.6 Develop standardised IT support tools and electronic licensing systems across the EU3.3.7 Shifting emphasis on end-use monitoring

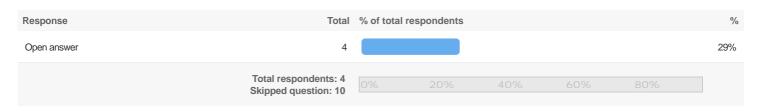
40. Please rate the impact of these review actions in terms of administrative burden for your authority, as well as in terms of human rights and security:







43. Additional comments:



Review issue 3.4: Legal clarifications and amendments Review actions: 3.4.1 Clarify notion of export and exporter 3.4.2 Review determination of competent authority (especially for non-EU companies) 3.4.3 Update control of technical assistance 3.4.4 Review/clarify legal framework on ITT controls and adjust control modalities 3.4.5 Enhance consistency of transit provisions 3.4.6 Enhance consistency of brokering provisions 3.4.7 Extraterritorial provisions for EU persons (to prevent circumvention) 3.4.8 Legal ICP requirements

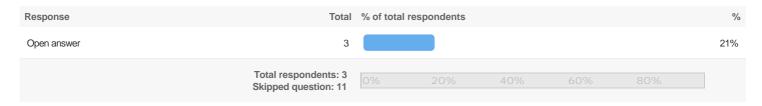
44. Please rate the impact of these review actions in terms of administrative burden for your authority, as well as in terms of human rights and security:



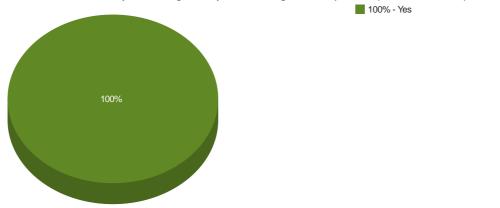


Sub-questions	Resp.	% of responses		avg	I	med	SD
3.4.1 Clarify notion of export and exporter	7	100		2		2	0
3.4.2 Review determination of competent authority (especially for non-EU companies)	6	100				2	0
3.4.3 Update control of technical assistance	8	100		2		2	0
3.4.4 Review/clarify legal framework on ITT controls and adjust control modalities	10	10	90		9	2	0.3
3.4.5 Enhance consistency of transit provisions	7	29	71		' 1	2	0.45
3.4.6 Enhance consistency of brokering provisions	4	25	75		7 5	2	0.43
3.4.7 Extraterritorial provisions for EU persons (to prevent circumvention)	6	50	50	1.9	5	1	0.5
3.4.8 Legal ICP requirements	9	11	89	1.8	39	2	0.31
Average: 1,86 — Median: 2 — Standard Deviation: 0,35							
1. Very negatively 2. Very positively							

47. Additional comments:



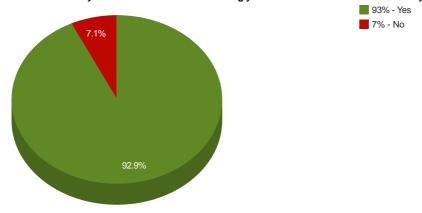




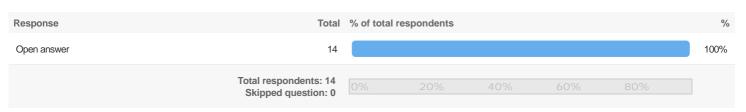
Page 19 of 20

n=14

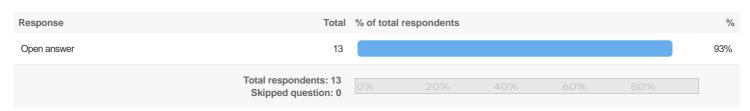
49. Could you please indicate if we can use your contact details for:Contacting you for further contribution to the study?



50. Please enter the name of your licensing authority:



51. Please enter the email address on which we may contact you for further contribution to the study:



Powered by CheckMarket 08-07-2015 12:10

n=14